
# City of Newport Phode Island

# Sixth Annual Performance Report Delivery of City Services



Year ending June 30, 2012

### CITY OF NEWPORT, RI Sixth Annual Performance Report Year Ending June 30, 2012

TABLE OF CONTENTS	<u>Page</u>	<u>e</u>
Executive Summary	. i	
Purpose of This Report	1	
Scope and Limitations of This Report	. 2	
Reliability of Data	. 3	i
Background Information on the City of Newport, RI	. 4	١
Municipal Organization Chart	5	į
Performance Measurement Background	. 6	į
Report Introduction	. 6	į
Resident Satisfaction Surveys	. 7	,
City Resources	. 7	•
Grants Received	. 8	ŝ
General Fund Revenues and Expenditures	. 10	)
Comparative Tax Rates and Per Capita Budgeted Expenditures	. 11	
Long Term Goals	. 12	<u>:</u>
Human Resources	. 14	ļ
Canvassing	. 16	;
City Clerk	. 17	,
Finance Department	. 19	)
Police	. 21	l
Fire	. 25	j
Public Services	. 28	ţ
Planning and Development	. 35	j
Zoning and Inspections	. 38	ţ
Parks and Recreation	. 39	)
Economic Development	. 41	ĺ
Easton's Beach	. 42	<u>}</u>
Maritime Fund	. 44	ļ
Parking Fund	. 46	}
Department, of Utilities	. 48	}
Water Pollution Control	. 49	)
188-4 F		

Appendix A (Executive Summary, 2009 Citizen Survey)	53
	A (Executive Summary, 2009 Citizen Survey)
Feedback Form	Form

### CITY OF NEWPORT SIXTH ANNUAL PERFORMANCE REPORT FISCAL YEAR 2011-2012

### **EXECUTIVE SUMMARY**

Findings this year on the governmental performance of the City of Newport still offer good news for the City organization and the greater community, both in terms of recognition of successes and insights into areas for improvement.

### General Fund

An increase in the property tax rate of 3.87% - residential rate was anticipated to increase tax revenues by \$2,304,631 over the prior year's budgeted property tax revenue. Fiscal Year 2012 property tax revenue, was below the budgeted amount by \$492,796. This, offset by increases in delinquent tax collections and meals and beverage taxes led to a decrease in total revenues (from budget) of \$603,912. There were additional savings on the expenditure side because tight controls over spending kept expenditures \$1,283,673 less than budgeted.

### **Fund Balance**

One of the most important measures of a city's financial strength is the level of its fund balance. Fund balance is defined as the excess of an entity's assets over its liabilities also known as excess revenues over expenditures or net assets. Fund balance comes about when and if a municipality's actual revenues exceed actual expenditures in a given year. During this fiscal year the fund balance of the City of Newport's General Fund increased by \$394,646.

Fund balance is often known as a reserve, and it allows the City to continue to provide services in the event of revenue shortfalls or unanticipated events. It is also important to preserving the City's bond rating which is currently AA by Standard & Poor's. The goal in the general fund is to maintain at least 10% of budgeted expenditures in reserve. Fiscal year 2012 ended with an audited general fund balance of \$11,636,405, which was 12.55% of the operating expenditures.

### Long-term Debt

At the end of the current fiscal year, the City of Newport had total bonded debt outstanding of \$74,701,429. Of this amount, \$18,407,430 comprised debt backed by the full faith and credit of the government. The remainder of the City of Newport's debt represents bonds secured solely by specified revenue sources (i.e., revenue bonds).

The City of Newport's total bond debt netted an increase of \$9,719,507 during the current fiscal year. Principal debt payments of \$2,239,885 were made during the year. Principal forgiveness from ARRA grants further reduced debt by \$67,754.63. Debt increased by \$13,715,603 due to water and water pollution control revenue bond drawdowns.

State statutes limit the amount of general obligation debt a governmental entity may have outstanding to 3% of its assessed property values. The current debt limitation for the City is \$177,019,152, which is significantly in excess of the City's outstanding general obligation debt.

### Revenues

In the recent past, a few new revenues have been added. The City derived \$89,751 in contract service charges from the residential housing complex agreements with the Housing Authority of Newport and with Balfour Beatty (property managers of Ft. Adams military housing). The City continued to search out these types of agreements, as well as explore potential growth in other known revenue streams. The successful Hope VI project, well into development, added new revenues to the City's coffers. A PILOT formula for the mixed-use residential scheme provided the City with revenues of 8% (\$163,868) of gross rental income. An important element in this neighborhood design is to provide housing for residents of varying income levels. Sliding-scale rental agreements will consider the income levels of occupants.

### Other Post Employment Benefits

The City of Newport has established an Other Post Employment Benefits (OPEB) Trust to reserve funds for future retiree health and life insurance benefits, where applicable. The City made a contribution of \$2,500,000 in FY 2012 (\$1,662,268 in FY2011). The School Department contributes the contractually required contribution of teachers who participate in the School's Extended Benefits program. Benefits are not paid from the Trust at this time. They continue to be paid from the City and School's operating funds.

### Capital Improvements

Due to fiscal constraints the approved Capital Improvement Plan (CIP) for FY11-FY12 saw an overall reduction from the Recommended CIP of \$4,347,378 (6.47%). The transfer from the General Fund was reduced by \$2,942,621 (65.33%); Water Pollution Control/SRF projects decreased by \$1,925,000 (26.55%); Water/SRF projects remained unchanged at \$22,098,810. Included in the reductions: the school request of \$400,000 was removed; Overall funding request of \$454,597 for Information and Communication Systems was reduced by \$101,500 (22.33%); a request of \$152,200 for fire building improvements was reduced by \$128,200 (84.23%); Parking lot maintenance in the amount of \$150,000 (100%) was shifted for future consideration of the Parking Fund; \$240,000 for City building maintenance was reduced by \$140,000 (58.33%); A funding request of \$200,000 for redevelopment of the North End was removed based on funds currently available; A request of \$1,380,221 for Broadway Streetscape was deferred by postponing construction to FY 2013; Park facility upgrades were reduced by \$34,700 (53.63%); A request for \$150,000 for historical park restoration was removed; Maintenance of the City's seawalls was reduced by \$150,000 (22.33%); A request for \$18,000 to replace defibrillators was removed. The collective reductions will only defer the respective improvements. The actual number of infrastructure projects currently underway is so significant that it is presumed that the deferred projects will be funded at a later date when it is more likely that they can be completed within the next 12month fiscal cycle.

Capital asset improvement activity during the current fiscal year included the following:

- \$4,435,418 was spent on road and sidewalk reconstruction and improvements.
- \$591,178 was spent on seawall repairs.
- \$4,327,470 was spent on the new Pell Elementary School
- \$2,080,550 was spent on Easton's Beach and public pier and boating center improvements.
- \$10,079,988 was spent on water treatment plants, water infrastructure, and mains.
- \$2,817,322 was spent on combined sewer overflow and other water pollution control issues.

The City continues its efforts to promote development of the City's North End. Two areas of current focus are the potential realignment of the exit ramps to the Pell Bridge and the potential availability of the former Navy Hospital property. The latter is being excessed through the federal government Base Realignment and Closure (BRAC) process. To complement opportunities for reuse of these two properties, City staff is working with other north end property owners to define more competitive and productive uses of other parcels, as part of an overall redevelopment plan through a comprehensive strategic planning model, the City is addressing major

infrastructure needs, including: (1) school facilities, (2) traffic systems, (3) water infrastructure and (4) waste water infrastructure management. Long-term Water Department improvements center around the planned replacement of one water treatment plant and a major upgrade to a second plant. The combined project is estimated at \$85 million.

### Water Fund

On April 18, 2011, the City of Newport, Department of Utilities, Water Division filed an application to increase its rates with the Rhode Island Public Utilities Commission (RIPUC) as part of a multi year plan to the City's customers. The application resulted in PUC Docket 4243. The impact of the proposed rate increases on all our customers will vary based on consumption. The requested rate increase is required for debt service, capital projects and operation and maintenance expenses. The Newport Water Division will be implementing an extensive capital improvement plan over the next five years. The most significant components of the capital improvement plan are the construction of a new water treatment plant at Lawton Valley and the considerable improvements to the treatment processes at the Station 1 water treatment plant on Bliss Mine Road.

### Water Pollution Control

The City has been and continues to work toward finding solutions to the burdens on the Water Pollution Control (WPC) infrastructure. The complex WPC system services Newport, Middletown, and the U.S. Navy.

Municipal governments are challenged in the current economy to provide the historic level of predictable stable service at a reasonable cost. The economy, rapidly changing technology, and general cultural demands for faster, more efficient service is pressing local government to behave more and more like private industry; focused on efficiency, dynamic and innovative approaches to conventional services, and an earnest interest in cost cutting measures. The City of Newport embraces the competitive spirit of entrepreneurial management tempered with cost-controlling integrity. While annually maintaining a healthy fund balance, City leaders are continuously pursuing an expanded municipal revenue base to offset ambitious growth and improvement strategies. A broader revenue foundation creates greater stability. Continuous investment in capital assets increases the viability and attractiveness of the community. Newport has adopted a fiscal strategy that allocates funds for maintenance and upgrades to capital assets, reduction to long-term debt, and investment in development for the future. As external revenue sources become less predictable it is incumbent on local leaders to fortify fiscal policy with a diversified and balanced plan that protects City assets and ensures the continued provision of essential public services and opportunities.

### PURPOSE OF THIS REPORT

This is the City of Newport's sixth <u>Service Efforts and Accomplishments</u> (SEA) Report. It is published in April 2012 and contains information on the basic scope of operations, the key goals, and the level of accomplishments for a majority of the City's service delivery departments for the Fiscal Year 2011/12, which covers July 1, 2011 through June 30, 2012. This report also includes the results of the 2009 Citizens Survey.

The purpose of this report is to provide citizens, council members, and city staff with annual information on performance in order to:

### • Improve public accountability

"Performance measures document what was done by various departments or units and, ideally, how well it was done and what difference it made. Through such documentation outstanding departments and entire municipalities earn the trust of their clients and citizens as they demonstrate a good return in service provided for tax dollars received." "Cities with an objective inventory of the condition of public services and facilities, a clear sense of service preferences among their citizens, and knowledge of the cost of providing a unit of service at a given level are better equipped to plan their community's future and to budget for that future ... A clear indication of program effectiveness and unit costs – in essence, a scorecard on tax dollar investments and returns – can aid decision makers in reallocation deliberations, especially in times of financial duress."<sup>2</sup>

### • Help improve the delivery of public services:

"Municipalities that measure performance are more likely to detect operational deficiencies at an early stage. Furthermore, performance records enhance their ability to confirm the effectiveness of corrective action ... to provide relevant feedback to employees and work units, and to deploy close supervision where it is needed most." (Ammons, p 11-12)

A copy of this report can be:

- Seen and printed from the City website: www.cityofnewport.com/departments/finance/home.cfm
- Seen at the Newport Public Library
- Mailed to you by phoning Elizabeth Sceppa, Budget & Financial Analyst, at (401) 845-5392

A copy of the citizen survey and its results can be seen and/or printed from the City website: www.cityofnewport.com/links.cfm

NOTE: Throughout this report, text that is <u>italicized and underlined</u> indicates terms defined in the glossary.

<sup>&</sup>lt;sup>1</sup> David N. Ammons, <u>Municipal Benchmarks: Assessing Local Performance and Establishing Community Standards</u> (Thousand Oaks, CA: Sage Publications, 2001) p. 11.

<sup>&</sup>lt;sup>2</sup> Ammons 11-12

<sup>&</sup>lt;sup>3</sup> Ammons 11-12

### **SCOPE** AND LIMITATIONS OF THIS REPORT

Most of the departments that deliver services directly to Newport's citizens are considered within the body of this report. These Departments/Divisions include: Human Resources, Canvassing, City Clerk, Finance, Police, Fire, Public Services, Planning & Development, Zoning & Inspections, and Recreation. These areas of the organization comprise 55.93% of the City's total <u>General Fund</u> Actual <u>Expenditures</u> for the <u>Fiscal Year</u> 2011-2012 (58.45% of the fiscal year 2011 actual expenditures and 56.34% of the fiscal year 2010 actual expenditures). Also included are the following Enterprise Funds: Maritime, Parking, Easton's Beach, Water Pollution Control, and Water.

	% of Actual FY 12 Expenditures	Staffing (FTEs)
\$ 309,617	0.40%	. 2
178,619	0.23%	2
533,838	0.69%	6
2,904,626	3.75%	21
14,359,080	18.53%	104.5
16,123,623	20.81%	99
7,344,953	9.48%	40
370,491	0.48%	4
794,030	1.02%	10
 421,990	0.54%	3
\$ 43,340,867	55.93%	291.5
Actu	\$ 309,617 178,619 533,838 2,904,626 14,359,080 16,123,623 7,344,953 370,491 794,030 421,990	Actual Expenditures       FY 12 Expenditures         \$ 309,617       0.40%         178,619       0.23%         533,838       0.69%         2,904,626       3.75%         14,359,080       18.53%         16,123,623       20.81%         7,344,953       9.48%         370,491       0.48%         794,030       1.02%         421,990       0.54%

For the departments that are covered in this report, the measures of performance targeted for reporting are those that each department identified as the two to three key measures critical for assessing their area and that directly impact the City's long-term goals. Whenever possible, comparative data has been provided to give readers of this report some context for better understanding departmental operations, performance and challenges.

This report does not include information on every program or service delivered by the City government. Most importantly, the School Department, while a key component of the City's overall budget at a total of 31.50% (30.80% in FY 2011; 33.14% in FY 2010) of the total (including Capital and Debt Service), is a separately governed entity and so is not considered in this report.

As well, the City Manager's office is not included as a distinct department, but instead intends to be assessed for performance by readers of this report by considering the results of all the areas that report back to that office. Information Technology, while critical in its support function to overall organizational performance, was not included at this time because of its lack of direct impact on citizens. However, the expenditures for information technology are included in the totals above (Finance). Future reports likely will incorporate this key area. Finally, the office of the City Solicitor was not included because these services are employed through City Council appointment.

# Education (Includes Only) General Government Serv.) 11.72% Service Delivery Departments Measured 55.93% \*\*

### General Fund Service Delivery Measured ~ 55.93% of Total Actual Expenditures

\*\* General Fund ~ Service Delivery Departments Measured: Human Resources, Canvassing, City Clerk, Finance, Police, Fire, Public Services, Planning & Development, Zoning & Inspections, and Recreation.

In considering the scope and limitations of this report, it is important for readers to understand that this is the sixth report of its kind for the City and that measuring performance of City departments is still ongoing in its development. However, the City has been establishing goals since approximately 1996. Prior to this effort, there had not been a consistent methodology used throughout the organization for setting targets for annual performance or tracking data on performance results.

Additionally, software specific to supporting such efforts has not yet been implemented. The data on performance measures that was reported in the fiscal year 2007's report therefore is the baseline of information, but how performance is assessed may change as this measurement effort and its reporting evolve.

### RELIABILITY OF DATA

Given the size of Newport and its limited resources, there is no internal audit department, which typically would oversee such an effort. Therefore, much of this information has been gathered from internal department sources, with little outside verification.

Also, due to the size of Newport, it is difficult to disaggregate performance information – both because the population is fairly homogeneous and subsets of the population are often fairly small, and also because most departments often do not yet have the sophistication to consider variances in performance across neighborhoods or other logical sub-groupings of the population.

Overall, the limitations of this report do not reflect unprofessional standards, but more the limited resources of a smaller city in a small state, as well as the newness of the concept of reporting government performance results at all. From these initial reporting processes, standards for data collection for the future are being established.

It is through efforts like this report that the City government continues to challenge itself to improve its operations through increasing its understanding of what it does and how well it does it. Through involving citizens and other stakeholders in reviewing and evaluating this process, our efforts will better reflect their voices.

A copy of the City's annual budget is available on the City website: www.cityofnewport.com

### BACKGROUND INFORMATION ON THE CITY OF NEWPORT, RI

Did you know ...

According to the 2010 Census, Newport's:

- ♦ Population was 24,672, representing a 6.81% decrease from 2000:
- ♦ Population ranked 26<sup>th</sup> among Rhode Island's 39 communities;
- ♦ Median Age was 36.4;
- ♦ Population Density was 3,204 persons per square mile of land area (7.7 square miles).
- ♦ The City is visited by over 3,000,000 annually.

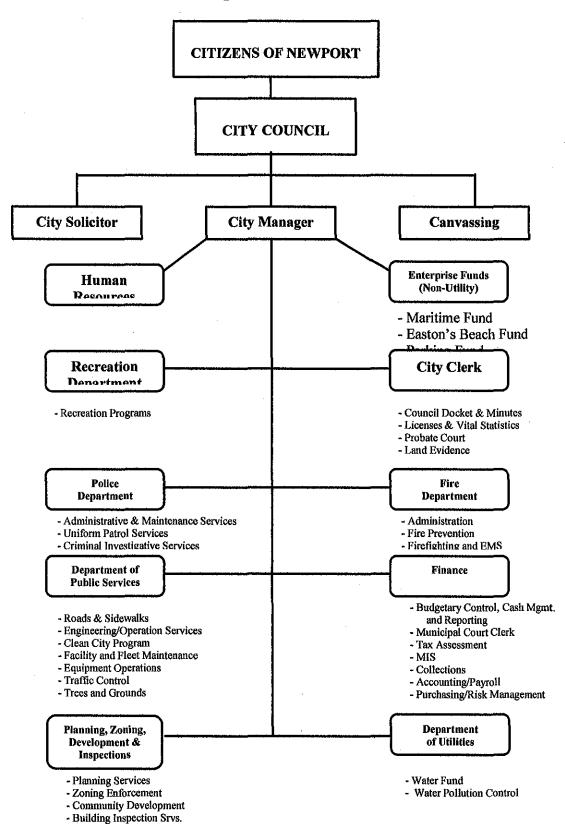
Newport is located at the southern end of Aquidneck Island in Narragansett Bay, about 30 miles southeast of Rhode Island's capital of Providence. The City is bounded by the Atlantic Ocean on the east and the south, Narragansett Bay on the west, and by the Town of Middletown on the northeast. Newport is 11 square miles in size, with 7.7 square miles of land and 3.3 square miles of inland water. Location is readily accessible to the west by Interstate 95 via the Jamestown and Pell Bridges, and to the north by Routes 24 and Interstate 195 via the Mount Hope Bridge and the Sakonnet River Bridge.

Newport operates under a Home Rule Charter, adopted in 1953, providing for a council/city manager form of government. There is a seven-member City Council headed by its Chairperson, who is elected by the Council and also holds the title of Mayor. All legislative powers of the City are vested in the City Council by the Charter, including the ordering of any tax, making appropriations, and transacting any other business pertaining to the financial affairs of the City.

Changes in the City's departmental configuration during previous fiscal years were designed to increase a focus on the economic and service demands of the City's efficiency in the expenditure of funds, and to intensify efforts to maximize existing revenue streams. Enterprise funds, in particular, offer the opportunity for growth, searching for new funding sources, and improving and expanding opportunities and attractions to bring visitors to Newport.

The City of Newport employs approximately 361 *Full Time Equivalents* (*FTEs*).

### City of Newport, RI Organizational Chart



### PERFORMANCE MEASUREMENT BACKGROUND

All departments are required to submit performance data information for inclusion in the annual budget. However, budget measures are not identified in the budget document according to measure type and departments are not required to submit measures for each category (*input*, *output*, *outcome* and *efficiency*). All departments also provide monthly activity reports to the City Manager. State and local governments have a duty to manage their programs and services as efficiently and effectively as possible and to communicate the results of their efforts to stakeholders. Internal and external stakeholders should be informed of the results in an understandable format. To that end, you will find Performance Measures throughout this Performance Report. Comparative efficiency measures can also be found on the initial pages of each department's budget section within the FY 2013 Adopted Budget. Effectiveness and output measures follow those pages. Input measures of full time equivalents and total operating and maintenance expenditures are located within the individual divisions of each department's budget.

Until its disbandment in 2011, the City participated in The New England States Performance Measurement Pilot Project (NESPMP), an initiative to integrate performance measurements across the six New England States. As a charter member of this initiative, the City of Newport, representing the State of Rhode Island, has been given a unique opportunity to be on the cutting edge of Performance Measurement benchmarking on a regional basis. As a member of Phase 1 (Feasibility Study), we determined that this vision of regional performance comparisons is not only feasible; it is one that fosters a culture of service excellence in municipal government.

Under the NESPMP we have developed universal Cost Measures for valid efficiency comparisons in Firefighting/EMS and Snow/Ice removal. These comparisons will allow us to document the current level of effectiveness and efficiency of the City against other municipalities while creating a database of best practices. These metrics will follow a "balanced scorecard" approach, including effectiveness, efficiency and quality.

### REPORT INTRODUCTION

By many measures, the City of Newport has met the challenges it faces with relative success. For an overall image, Newport was seen by 85.0% of the 2009 Citizen Survey (87.3% in 2006) (See Appendix A, NESPMP Citizen Satisfaction Survey Results: Newport, RI, page 59) as a "good" or "excellent" place to live. Further measures of citizen satisfaction will be explored within the departmental reports.

Performance reports like this are part of an ongoing trend among governments to measure and report performance results to citizens. Starting in the 1970's, as the idea developed in the private sector, the concept of measuring performance for governments also began to be considered and it has evolved ever since. It wasn't until the 1990's, when the Government Accounting Standards Board (GASB) and associated organizations became more deeply involved in the performance measurement movement for government, that "changes began to occur ... GASB encouraged cities to measure their service efforts and accomplishments and, where possible, to compare their results with other cities." 5

-6-

<sup>&</sup>lt;sup>4</sup> "Using Performance Measurement for Decision Making," <u>GFOA Recommended Practice on Performance Management</u> 2002

<sup>&</sup>lt;sup>5</sup> Ammons 3

Awarded a grant by the National Center for Civic Innovation to fund the production of our inaugural performance measurement report (FY 2007) using the GASB suggested criteria, Newport continues to be one of a handful of Northeast municipalities to undertake such an effort. Without this funding, a municipality like Newport would not have had financial resources to undertake an effort of this magnitude. The grant was used primarily to fund citizen focus groups, which were facilitated by a professional research firm in May, 2008. For this report to develop into a truly useful instrument for reporting on performance, ongoing citizen feedback will be key. A form to be completed by readers of this report for comments and feedback, with instructions, can be found on page 62.





### RESIDENT SATISFACTION SURVEYS

Citizens were involved in the data collection and reporting via the City's 2009 Citizen Survey. In this survey, 369 residents (851 residents in 2006) responded to questions about quality of life, City services and demographics. Citizens were also given the opportunity to provide written comments as a part of the resident survey.

Once the survey data was gathered and reviewed, the citizen survey report was compiled and the results were made available to City staff, council, and residents (available on the City Web site at <a href="http://www.cityofnewport.com/departments/finance/pdf/Citizen\_Survey\_Report\_03-26-10.pdf">http://www.cityofnewport.com/departments/finance/pdf/Citizen\_Survey\_Report\_03-26-10.pdf</a>). Additional Citizen Surveys are planned for the future input of citizens.

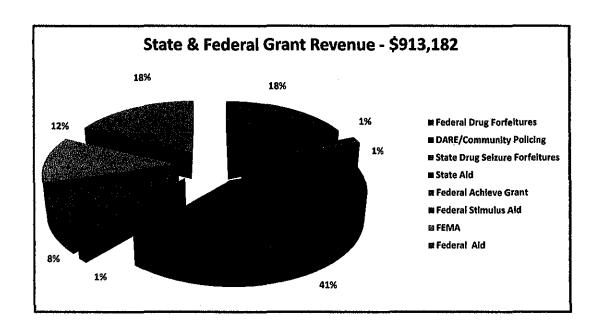
### CITY RESOURCES

The City's General Fund is supported by <u>ad valorem</u> (property) tax, meals and beverage tax, hotel rooms tax, state aid, zoning and development fees, permit fees, fines and other charges, recreation fees, and other miscellaneous revenue sources. General fund expenditures support the following major functions: police, fire, public services, recreation, planning, zoning, inspections, community development, municipal court, and other general governmental services. The City of Newport serves approximately 24,672 year round citizens (2010 census).

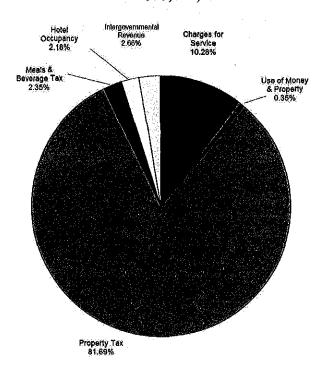
The City's tax base is significantly residential in nature. Residential real property (land and buildings) accounts for 75.03% of total values in FY 2012 (74.93% in FY 2011; 74.77% in FY 2010). Commercial real property (land and buildings), accounts for 20.25% of total values in FY 2012 (20.62% in FY 2011; 21.06% in FY 2010). The remaining 4.72% tax base (4.45% in FY 2011; 4.17% in FY 2010) is comprised of motor vehicles and tangible property. Local taxes generated 86.22% of general fund revenues in FY 2012 (85.15% in FY 2011; 83.19% in FY 2010 [this does not consider Bond Proceeds or Bond Premiums totaling \$14,240,455]).

Property taxes of \$63.8 million (\$61.1 million in FY 2011; \$60.5 million in FY 2010), plus state aid and other revenues total to \$78.1 million in General Fund actual revenues (\$75.2 million in FY 2011; \$76.3 million in FY 2010). Of those dollars, 68.99% (67.80% in FY2011; 64.33% in FY 2010), or just over \$53,928,478 (\$51,034,714 on FY 2011; \$48,340,701 in FY 2010) is dedicated to City services, for a *Per capita* cost of \$2,185.82 (\$2,068.58 in FY 2011; \$1,907.68 in FY 2010). The 5.67% increase is due, in part, to increased pension expenses and increased capital contribution. The remaining funding is allocated to Newport Public Schools and the Newport Public Library.

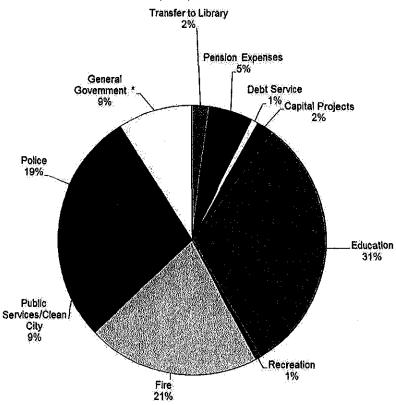
Attracting new revenue sources is a continuing challenge. Through the efforts of many Department Directors the City of Newport received a total of \$913,182 in State and Federal grants (excluding Enterprise Funds) during FY 2012 as shown below.



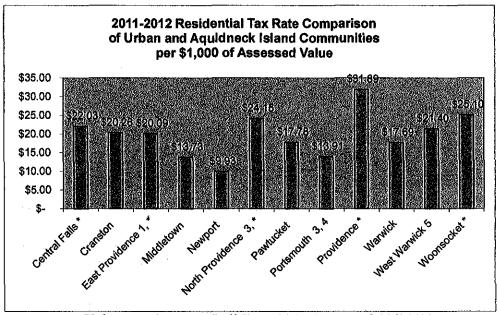
### GENERAL FUND ACTUAL REVENUES FY 2012 \$78,164,354



### GENERAL FUND ACTUAL EXPENDITURES FY 2012 \$77,484,593



Sched	üle of Generalki	City of Newp und Revenues & Flacal Year	(Expend)(inrec(E)	dgeleny/Basis)	
	Original Accopact Budget	Filmali Amended Budget	Actual Colleged	Parcent Collected	(PriorYear %Gollagted
Concretificing to Property Text Unterpoverning Venius Chargestion Services Use commoney and property Other Sellary Englisher Canyllion	(97/300)3133 3[(35)3](000) (3[(35)3150) (1913)(000) (15)[(930) (15)[(930)]	GY/C00/AB50 fl(GSIs/000) Sl(GSIs/SS0) /100/000 //08//GSIs	69/(398)945 2/08/(697 8)05/(898 2/05/49 5/03/49	100 (4.9% 12.8 66.9% 92.7.6% 6910.9% 52.7.60%	4 22/98/6 
Total Revenues	4617687266	787/08/288	743)(02)(51)25	9))/8//	99777/8
Genera Nikiynda	Olighid Adopied Builter	Jilhali Amended Budget	Adman Expenditures	Refeent Expended	ktrion Year Refeent Expended
MEyores Council	(制)(2)(1)	1/(9)(9)(6)	(9)4)7/(9)7/	d5j089/	7/8/429/6
Gity Managen	692/1/75	(692,1745)	7/692,61036	9N0.3Y4V/	99(6)()//
Olly Salidion	410(3)(31913)	408(39)8	<b>337</b> /61 <b>9</b>	9416107/	94 (8%
ClajaV. I. Cilhjoj	11/45/63009	(1921)9(06)	(1/48)(4)(1)	911641%	94102%
City Clark	(5)( <b>(</b> 0)(3)(6)	(497)(9)(6)	(despitate	960639//	683 7/09//
Dapk offilinings	8/16/6/31/6	(6),4(6)2/,1(0)9)	219041626	9927/497/	96)410%
Rélice	\$\$\$\$\$\$\$\$\$\$\$\$\$\$	(8)(088)(64)/	(44)359) <b>0</b> 80	95/46%	918 (6777)
File	(fs)(class(cl0)	1616881494	46, (\$26)(6526	96,967	409/369/
Public State Gera	1/3/65/3/1692	63,1636363163	//(o##}(91-%)	90)27//	82/89%
Pleimingenökkevelopmenk	4906666	24(6)(6)(6)	6W6M49M	819)0'6)//	9101/1619%
Zonjagradijaspedijojas	{892!e}{e}{1/7	6892/4697	7/62/(0%10	19670392/	1011(0)176
Reorealion	/ <b>////</b> (///////////////////////////////	4W6[66]	494 (990)	887/49/	99,58%
Civic/Support	(5/3), (4/6)	1383/11/0	76)(9)(0)	96(09)//	1777 (187/)
Horaldy (O)perations	11(6)/(1)//(19	11(9/1,7/19)	HEAVAME	([0]0)(0]0)//	100100%
Débi Sawes	2(626)868	280525248	2/(500)/(1515)	4104477697	93(56)/
adhool(Operations/&(Gapitel)	2221-04:1EV	282(362),(838)		110(0)(0)0%	100)00%
Unallocated (Expenses):	(480005)090	5)(088)(856)	/:};:Y:Y:Y)(0;G[6]	969289/	(108)7/81//
nenstersto/Capitall	(1/35/33) (1/35/33)	719-49189W	(145:16)6197		
TotaliExpenditures	78760/286	7/01928/608	77/464/593	96.96	97/38%

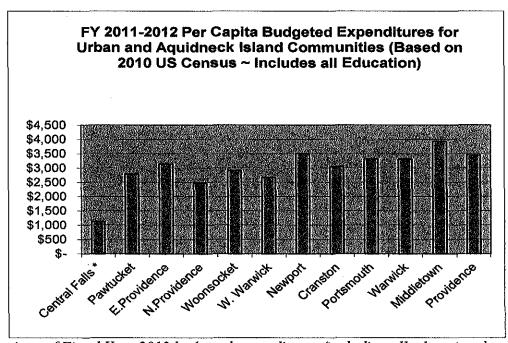


RI Valuation data Tax Roll Year 2011 (Assessed 12/31/10)


\* Denotes Homestead Exemption Available

1) Rates support fiscal year 2011

- 2) Municipality had a revaluation effective 12/31/10
- 3) Municipality had a statistical update effective 12/31/10
- 4) Motor vehicles assessed at 70% of values prescribed by the RI Vehicle Value Commission;
  Motor vehicles assessed at 100% in all other municipalities.
  - 5) Four different tax rates depending on code rate shown is lowest



A comparison of Fiscal Year 2012 budgeted expenditures (including all educational expenditures except for Central Falls which is under State receivership) for like communities shows that, although its tax rate is lower than comparative communities, the City of Newport's residents pay taxes slightly higher than the average of all compared communities, which are based on property valuations.



The City Council adopted long term goals to approach its vision of contemporary, efficient, and productive municipal service. In identifying priorities, the Council has focused on areas related to: direct city services to the public, public safety and health, preservation of assets, recreation, tourism, redevelopment, and education. This broad array of activities parallels the overarching vision of comprehensive municipal service and progressive growth.

Effective performance measures must be tied to the government's goals and objectives. Otherwise, a government risks falling into the trap of measuring what can be measured rather than what should be measured.<sup>6</sup> New to the pages of each department's Service Delivery this year are icons that visually tie back to Council's Long-Term and Ongoing Goals identified below. These icons help to identify specific segments of City Council's overarching vision of comprehensive municipal service and progressive growth. Their vision includes:



### CITY SERVICES

- 1. Provide high quality services to residents, taxpayers and visitors
- 2. Pursue cost containment strategies
- 3. Promote easy access to governmental services and information through increased training and technology
- 4. Maintain a qualified and professional City staff

<sup>&</sup>lt;sup>6</sup> GFOA Recommended Budget Practice on the Establishment of Strategic Plans (2005)



### PUBLIC HEALTH, SAFETY AND QUALITY OF LIFE

- 1. Protect the health and safety of residents and visitors
- 2. Promote Clean City, streetscape and zoning programs to proactively address nuisance issues and the appearance of the City
- 3. Evaluate and address traffic, pedestrian safety and parking needs
- 4. Address issues of deferred maintenance on City and School infrastructure, facilities and parks
- 5. Maintain a fair balance between resident, commercial enterprise and tourism needs



### PRESERVATION OF ASSETS

- 1. Preserve historic and natural assets of the City
- 2. Protect the harbor and promote resident and visitor use and enjoyment
- 3. Actively pursue federal, state and local grants to maintain historic and natural assets



### **RECREATION, ARTS & TOURISM**

- 1. Provide additional restrooms throughout the City
- 2. Provide additional restrooms throughout the City
- 3. Improve and expand facilities for youth activities
- 4. Encourage and promote the Visual and Performing Arts community
- 5. Promote the use of the harbor for national and international events



### REDEVELOPMENT

- 1. Actively promote redevelopment in the north end
- 2. Evaluate and promote the redevelopment of the Long Wharf and Central Newport areas
- 3. Actively plan and promote redevelopment of the Gateway Visitor's Center

### DEPARTMENT OF CITY MANAGER DIVISION OF HUMAN RESOURCES

Contact info:

Michael Coury, Human Resources Administrator

Email: mcoury@cityofnewport.com

Telephone: (401) 845-5443

Scope of Operations: The Division of Human Resources provides personnel and labor relations support as a division of the City Manager's Office. Responsibilities include employee information; safety and skills training programs; compliance with the provisions of various labor contracts; City Manager representative in union grievance proceedings and collective bargaining negotiations; benefits administration; municipal recruitment and selection; promotional and entry-level civil service testing procedures and implementation; supervisory and union employee counselor on applicable policies and practices; updates and ensures adherence to local, state and federal labor laws; administration of Workers' Compensation and Return-To-Work programs; certification of employment records and payroll functions.



<u>Use of Resources</u>: The Division of Human Resources employs 2.5 full time employees. Of the City's total General Fund expenditures, the Division of Human Resources utilizes 0.40% (0.38% in FY 2011; 0.38% in FY 2010) to perform their duties — or a per capita cost to citizens (per 2010 census) in FY12 of \$12.55 (\$12.00 in FY 2011; \$11.10 in FY 2010; \$11.52 in FY 2009). In terms of a median home valued at \$350,000, \$13.89 of the annual property tax bill in 2012 of \$3,476 funded the Division of Human Resources.

FY 2012 Goal: To have all former personnel employment records prior to 1990 manually scanned in house and stored digitally over a five year period.

	FY 2011	FY2012
PERFORMANCE MEASURES	ACTUAL	ACTUAL
Percent former personnel employment records		
scanned & stored digitally over 5 years	28%	38%

### **DIVISION OF HUMAN RESOURCES (continued)**

### Accomplishments:

- National search for City Manager resulting in a seven month selection process; Jane Howington selected from 119 applicants.
- Settlement of two long-term workers' compensation cases resulting in the termination of one employee and "suitable alternative employment" for the other, thus, saving the City from costly litigation and further delay in bringing these complicated cases to completion.

### **Challenges:**

- Continued implementation of reporting obligations under the Affordable Care Act (ie. Benefit summaries; reduction of medical waiting periods for new hires)
- Contract negotiations with FOP for 2013 and possible staffing issues resulting from retirements

### **CANVASSING AUTHORITY**

Contact info:

Rick O'Neill, Canvassing Clerk Email: ro'neill@cityofnewport.com

Telephone: (401) 845-5384

Scope of Operations: to conduct all elections in the City of Newport.

The Canvassing Authority is responsible for maintaining an accurate list of registered voters and is responsible for administering elections fairly and efficiently in an open, transparent, and equitable manner. Upon request, the Canvassing Authority also assists with elections for entities such as the Housing Authority and the Newport City Personnel Appeals Board.



<u>Use of Resources</u>: The Canvassing Authority employs 2 full time employees. Of the City's total General Fund expenditures, the Canvassing Authority utilizes .23% (0.27% in FY 2011; 0.21% in FY 2010) to perform their duties — or a per capita cost to citizens (per 2010 census) in FY12 of \$7.24 (\$8.53 in FY 2011; \$6.27 in FY 2010). In terms of a median home valued at \$350,000, \$8.01 of the annual property tax bill in 2012 of \$3,476 funded the Canvassing Authority.

FY 2012 Goal: To continuing working with the Secretary of State Elections Division and the Board of Elections to implement the next phase of the National Change of Address (NCOA) process.

<u>Accomplishments</u>: Review of all registration records for accuracy to confirm their compliance with election standards is a continual process and is in compliance with election standards.

FY 2012 Goal: To recruit new poll workers from high school and college and from diverse multi-cultural groups.

Accomplishments: Recruitment goal of 15% of poll workers under age 25 is a continual process via community outreach.

### DEPARTMENT OF PUBLIC RECORDS

Contact info:

Kathy Silvia, City Clerk

Email: ksilvia@cityofnewport.com

Telephone: (401) 845-5351

<u>Scope of Operations</u>: The Department of Records is responsible for serving as Clerk of the Council, Clerk of the Board of License commissioners, Probate Clerk, Registrar of Vital Statistics, Recorder of Deeds, and Clerk for other State-mandated functions.



<u>Use of Resources</u>: The Department of Public Records employs 6 full time employees. Of the City's total General Fund expenditures, the Department of Public Records utilizes .69% (0.79% in FY 2011; 0.71% in FY 2010) to perform their duties — or a per capita cost to citizens (per 2010 census) in FY12 of \$21.64 (\$24.65 in FY 2011; \$21.03 in FY 2010). In terms of a median home valued at \$350,000, \$23.94 of the annual property tax bill in 2012 of \$3,476 funded the Department of Public Records.

FY 2012 Goal: To enable the Council to make decisions by delivering complete Council agenda packets at least five days before meeting.

Accomplishments: This goal has consistently been reached over the course of the fiscal year. Current Council dockets are available to the public at: <a href="http://www.cityofnewport.com/departments/city-clerk/home.cfm">http://www.cityofnewport.com/departments/city-clerk/home.cfm</a>

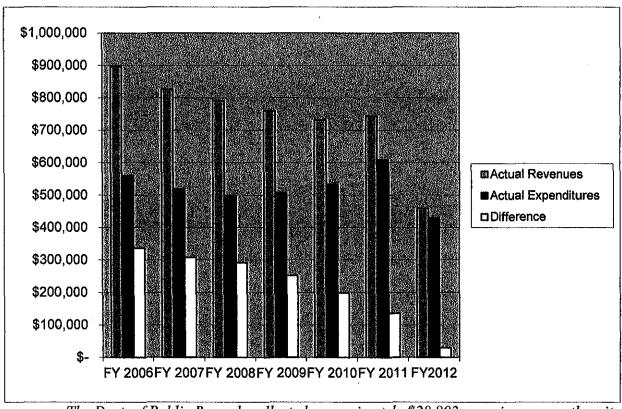
Prior Council dockets, minutes, ordinances and resolutions are available to the public at: <a href="http://clerkshq.com/default.ashx?clientsite=newport-ri">http://clerkshq.com/default.ashx?clientsite=newport-ri</a>

### **DEPARTMENT OF PUBLIC RECORDS (continued)**

FY 2012 Goal: To implement a disaster plan using **dPlan-RI** templates. This plan will protect and preserve the permanent records kept in the City Clerk's Office, Property Records office and the vaults located in the both offices and the hallway of the ground floor of City Hall in the event of a natural or man-made disaster.

Accomplishment and Challenge: Inputting the information into the software created by the State of RI for Newport's D-Plan (Disaster Recovery) has taken longer than anticipated, given the amount of required data, however, it is nearing completion.

PERFORMANCE MEASURES		ACTUAL	
Percent disaster plan developed using dPlan-Ri	100%	50%	85%



The Dept. of Public Records collected approximately \$28,802 more in revenue than its cost of operation in FY 2011/12.

### DEPARTMENT OF FINANCE

Contact info:

Laura Sitrin, CPA, Finance Director Email: <a href="mailto:lsitrin@cityofnewport.com">lsitrin@cityofnewport.com</a>

Telephone: (401) 845-5394



<u>Scope of Operations</u>: Under the supervision of the Finance Director, the Department of Finance is responsible for the overall administration of its divisions which include Finance Administration, Assessing, Billing & Collections, Accounting, Payroll and Management Information Systems.

<u>Use of Resources</u>: The Finance Department employs 22 full time employees. Of the City's total General Fund expenditures, the Department of Finance utilized 3.75% (3.58% in FY 2011; 3.55% in FY 2010) to perform their duties – or a per capita cost to citizens (per 2010 census) in FY12 of \$130.28 (\$111.74 in FY 2011; \$105.01 in FY 2010). In terms of a median home valued at \$350,000, \$130.28 of the annual property tax bill in 2012 of \$3,476 funded the Department of Finance.

FY 2012 Goal: To provide friendly, courteous and professional assistance to citizens coming to City Hall to pay City taxes and fees or inquire on financial issues.

### Accomplishment:

PERFORMANCE MEASURES	FY 2008 ACTUAL	FY 2009 ACTUAL	FY 2010 ACTUAL	FY 2011 ACTUAL	FY 2012 ACTUAL
Number of Collections citizen survey cards completed at fiscal year end	116	26	76	74	68
Percent scoring Excellent in all six areas of satisfaction	91.38%	92.31%	86.84%	95.95%	91.18%
PERFORMANCE MEASURES	FY 2008 ACTUAL	FY 2009 ACTUAL	FY 2010 ACTUAL	FY 2011 ACTUAL	FY 2012 ACTUAL
PERFORMANCE MEASURES  Number of Assessing citizen survey cards completed at fiscal year end					

Challenge: Difficulty success rate when inviting citizens to complete citizen survey cards.

### **DEPARTMENT OF FINANCE (continued)**

### Additional Performance Data:

FY 2012 Goal: Adopted Budget is awarded the Government Finance Officers Association's (GFOA) Distinguished Budget Presentation Award and is posted to the City's website within 90 days following the budget approval.

GFO	A's Distinguished	<b>Budget Preser</b>	tation
Fiscal	Date Council	Date	Award
Year	Approved	Submitted	Received
2012	6/08/2011	9/07/2011	Yes
2011	6/23/2010	9/21/2010	Yes
2010	6/24/2009	8/24/2009	Yes
2009	6/25/2008	9/25/2008	Yes
2008	6/13/2007	9/10/2007	Yes
2007	6/14/2006	9/8/2006	Yes
2006	6/22/2005	9/19/2005	Yes

Adopted Buo	iget Posted to C	ity's Website
Fiscal	Date Council	Date
Year	Approved	Posted
2012	6/08/2011	9/09/2011
2011	6/23/2010	9/23/2010
2010	6/24/2009	8/31/2009
2009	6/25/2008	9/25/2008
2008	6/13/2007	9/13/2007
2007	6/14/2006	9/1/2006
2006	6/22/2005	9/9/2005

The City's <u>Comprehensive Annual Financial Report</u> (CAFR) is awarded GFOA's Certificate of Achievement for Excellence in Financial Reporting and is posted to the City's website by December 31, 2011.

GFOA's Cert. of Achievement for Excellence in Financial Reporting			
Fiscal	Date	Award	
Year	Submitted	Received	
2011	12/29/2011	Yes	
2010	12/28/2010	Yes	
2009	12/28/2009	Yes	
2008	1/13/2009	Yes	
2007	12/27/2007	Yes	
2006	12/18/2006	Yes	
2005	12/28/2005	Yes	

CAFR Posted to City's Website				
Fiscal	Date Trans.	Date		
Year	to Council	Posted		
2011	1/11/2011	12/28/2011		
2010	12/16/2010	1/28/2011		
2009	12/30/2009	1/25/2010		
2008	12/11/2008	1/6/2009		
2007	11/21/2007	2/20/2008		
2006	12/1/2006	2/20/2008		

### POLICE DEPARTMENT

Contact info:

Gary T. Silva, Chief of Police Email: gsilva@cityofnewport.com

Telephone: (401) 845-5776



<u>Scope of Operations</u>: The mission of the Newport Police Department is to provide excellence in police service through aggressive pursuit of violators of the law and the prevention of crime and disorderliness.

<u>Use of Resources</u>: The Police Department employs 104.50 full time employees, having reduced its force of sworn officers from 86 to 78 through attrition. Of the City's total General Fund expenditures, the Police Department utilizes 18.53% (19.76% in FY 2011; 19.44% in FY 2010) to perform their duties – or a per capita cost to citizens (per 2010 census) in FY12 of \$581.98 (\$616.86 in FY 2011; \$575.60 in FY 2010). In terms of a median home valued at \$350,000, \$644.06 of the annual property tax bill in 2012 of \$3,476 funded the Police Department.

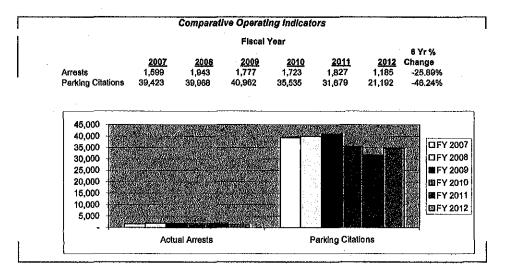
76.4260) citizens responding to our 2009 Citizen Survey (70% in 2006) were sankfied with the overall quality of police services.

FY 2012 Goal: Improve traffic safety and enhance traffic flow.

PERFORMANCE MEASURES	FY 2011 ACTUAL	FY 2012 TARGET	FY 2012 ACTUAL
Number of meetings attended/held by Traffic Unit	Unknown	40	107
	<del> </del>		

PERFORMANCE MEASURES	FY 2008 ACTUAL	FY 2009 ACTUAL	FY 2010 ACTUAL	FY 2011 ACTUAL	
Number of supplemental enforcement details	186	183	210	242	258

# POLICE DEPARTMENT (continued)



### Additional Accomplishments:

- The Police Department continues to deliver a high level of service following the permanent reduction in the number of sworn personnel, and while leaving non-sworn positions vacant. Also, the department is experiencing long and short term personnel absences resulting from injuries and military service activation. These absences magnify the permanent reduction in personnel and create challenges to the efficient and effective deployment of personnel, resources and delivery of services. Additionally, the department is challenged with managing the personnel absences related to injuries, with the goal to quicken the return to duty of those personnel in order to reduce the impact of absences on police operations. There has also been a high frequency of personnel retiring and the inherent impacts regarding the hiring process, organizational change and personnel assigned to new roles and experiences.
- In November 2011, appointment of Newport Police Captain to Newport Police Chief. This resulted from the retirement of Chief of Police Michael McKenna in June 2011, and a national search process for a successor.
- In February 2012, transition of the department Internal Affairs Office to the Office of Professional Standards. Implemented a two member unit with enhanced duties and responsibilities to include internal affairs, professional standards, inspections process, police candidate background investigations, use of force review, and review of matters relating to policies, procedures, training and equipment.

### Challenges:

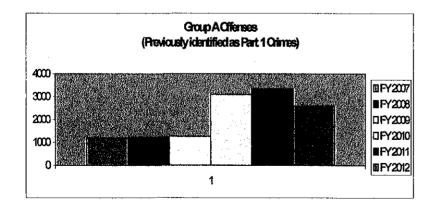
 The high frequency of personnel retirements, and the associated impact regarding new employee replacements, along with the assignment of personnel to new roles, has been observable. Managing the transitioning department, and the impact of the permanent reductions of personnel, along with the reduction or level funding of the department budget, is a significant challenge.

# POLICE DEPARTMENT (continued)

- The development and implementation of on-line reporting for citizens remains a challenge. Other organizational demands have necessitated a delay with this endeavor.
- Initiation of the dispatch center upgrade has been suspended, resulting from research concerning combined public safety dispatch services for police and fire.

### Awards:

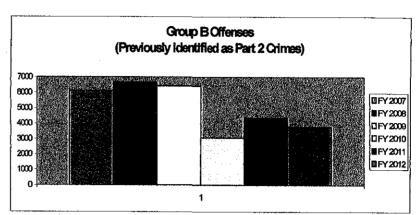
- In November 2011, one officer was recognized by APG Security for exemplary police work. This was for the heroic efforts of removing a despondent woman from the outer railing of the Pell Bridge.
- In November 2011, the police department was recognized by the American Automobile Association (AAA) and presented with a Traffic Safety Award.
- In March 2012, the American Legion presented its American Legion Award to nine sworn personnel to recognize their bravery and meritorious service in the performance of their police duties.
- In March 2012, May 2012, the Rhode Island Interlocal Trust recognized the efforts of the police department utilization of the Firearms Training Simulator (FATS.) The recognition was based on an officer praising the training and the officer's successful application of it in the performance of duty.
- In May 2012, the police department annual awards ceremony was held to recognize exceptional employee performance for calendar year 2011. Thirty-four awards were distributed between 30 sworn personnel and 4 non-sworn personnel.



Group A offenses are classified by federal reporting standards as felony crimes and serious offenses.

# POLICE DEPARTMENT (continued)

Group B offenses are classified by federal reporting standards as misdemeanor crimes and less



### FIRE DEPARTMENT

Contact info:

Peter D. Connerton, Sr., Fire Chief Email: pconnerton@cityofnewport.com

Telephone: (401) 845-5911

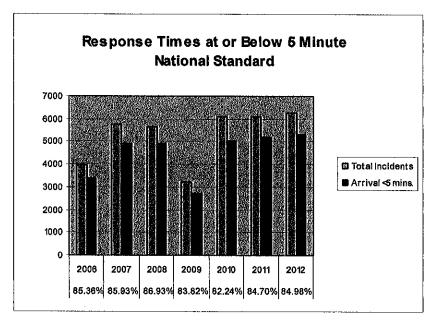


<u>Scope of Operations</u>: The mission of the Newport Fire Department is to preserve lives and property within the community by providing services directed at the prevention and control of fires, accidents, and other emergencies, while maintaining the highest standards of professionalism, efficiency, and effectiveness.

Use of Resources: The Fire Department employs 99 full time employees. Of the City's total General Fund expenditures, the Fire Department utilized 22.31% (22.31% in FY 2011; 20.23% in FY 2010) to perform their duties – or a per capita cost to citizens (per 2010 census) in FY 12 of \$653.49 (\$696.57 in FY 2011; \$598.86 in FY 2010). In terms of a median home valued at \$350,000, \$723.21 of the annual property tax bill in 2012 of \$3,476 funded the Fire Department.

96.6% of entrens responding to our 2009 Chilzen Survey (66% in 2006) were satisfied with the overall quality of fire services

FY 2012 Goal: To minimize loss of life and property through efficient response and effective use of suppression forces to an incident.



# FIRE DEPARTMENT (continued)

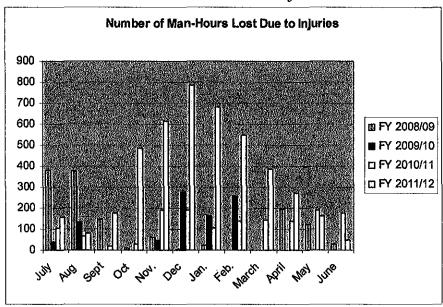
FY 2012 Goal: Provide that places of public accommodation and assembly are inherently safe for the citizens of and visitors to the City of Newport, Rhode Island. Through inspection and follow up, bring 250 buildings into compliance with the Rhode Island Fire Safety Code. The inspections will be focused on occupancy types that have historically attributed to large loss of life from fire, buildings of increased risk as determined by the Fire Prevention Division, and complaints from the general public.

PERFORMANCE MEASURES	FY 2009 ACTUAL	FY 2010 ACTUAL	FY 2011 ACTUAL	
Bring 250 buildings into compliance with the				
Rhode Island Fire Safety Code.	283	366	348	265

Exceeded goal by 6%

FY 2012 Goal: Continue with the firefighter physical and wellness program. Personnel account for approximately ninety percent of the department's annual operating budget, which makes it, by far, the greatest operating expense. This initiative would raise the firefighter's awareness of the benefits of better health through annual physicals and wellness education, and in turn the City should realize fewer days lost to sickness and injury.

Measurement: Reduce number of man-hours lost due to injuries sustained in the line of duty.



There were no man-hours lost due to injuries during the months of Sept., Oct., March, April, May and June, 2010.

# FIRE DEPARTMENT (continued)

### Accomplishment:

- The Newport Fire Department in conjunction with all other Departments making up the Newport EMA Team managed the Tropical Storm Irene event. Successfully working with FEMA, post event, to recoup expenditures and costs associated with storm damage, additionally monies were acquired to study and make repairs to portions of the Cliff Walk;
- The Newport Fire Department successfully converted to the use of the 800 MHz Radio system from the current VHF system which allows for expandable interoperability to the state level;
- The Newport Fire Department in conjunction with all other Departments making up the Newport EMA Team successfully planned for and managed the America's Cup Trial Event and the Ocean State Tall Ships Event;
- The Newport Fire Department promoted 17 personnel to various Officer ranks and swore in 9 new Firefighters;
- The Newport Fire Department completed the required EMT recertification training (May-June 2012);
- The Newport Fire Department introduced 3 new EMS adjuncts to provide for more successful/comprehensive patient care (Intraosseus needles, LMA, and CPAP devices).

### Challenges:

- The Newport Fire Department was able to successfully absorb the Overtime Budget cost overruns internally (\$169,260.35);
- The Newport Fire Department <u>wasn't</u> able to successfully implement the civilianization of the Dispatch function. This was largely due to Labor/Management issues that were not resolved/met;
- The Newport Fire Department wasn't able to fully utilize its approved CIP expenditures; administrative issues caused by the turnover in key personnel prevented the completions, as well as the fact that most were underfunded due to lack of monetary requests;
- The Newport Fire Department wasn't able to reduce the personnel hours lost due to ILD Injuries. The major reason was severe injuries that required personnel to be away from duty. A highlight is that many individuals were returned to light duty capacity prior to returning to full duty.

### DEPARTMENT OF PUBLIC SERVICES

Contact info:

William Riccio, Jr., PE, Dir. of Public Services

Email: WRiccio@cityofnewport.com

Telephone: (401) 845-5841



Scope of Services: The Department of Public Services is responsible for maintaining the City's infrastructure and providing essential services. Under the City's organization chart, the Department of Public Services is also responsible for urban tree management and grounds maintenance.

<u>Use of Resources</u>: The Department of Public Services employs 40 full time employees. Of the City's total General Fund expenditures, the Department of Public Services utilized 9.48% (9.51% in FY 20122; 9.50% in FY 10) to perform their duties — or a per capita cost to citizens (per 2010 census) in FY 12 of \$297.69 (\$296.80 in FY 11; \$281.30 in FY 10). In terms of a median home valued at \$350,000, \$329.45 of the annual property tax bill in 2012 of \$3,476 funded the Department of Public Services.



**FY 2012 Goal:** Provide a paved road system that has a pavement condition that meets municipal objectives.


	FY 2008	FY 2009	FY 2010	FY 2011	FY 2012
PERFORMANCE MEASURES	ACTUAL	ACTUAL.	ACTUAL	ACTUAL	ACTUAL
Percentage of lane-miles having an	44.2 of 94.2	44.2 of 94.2	47.4 of 94.2	55.6 of 94.2	67.02 of 94.2
acceptable PCI (>/= 70)	46.9%	46.9%	50.32%	59.02%	71.15%


The percentage of lane-miles of roadway in satisfactory condition considers the natural degradation of roadways.

# **DEPARTMENT OF PUBLIC SERVICES** (continued)

<u>Accomplishments</u>: Roadway Improvements completed (8.43 miles) reflecting FY 2012 expenditures:

Street Name	<u>Limit 1</u>	Limit 2	<u>Length (in Feet)</u>	Width (in Feet)
Anthony Place	Old Fort Road	Dead End	184	13
Berkeley Avenue	Bellevue Avenue	Annandale Road	1,784	27
Bosworth Court	Burnside Avenue	Tilden Avenue	209	14
Brenton Road	Ruggles Avenue	Harrison Avenue	812	27
Burdick Avenue	Malbone Road	Thurston Avenue	841	25
Champlin Place	Champlin Street	Ellery Road	553	26
Damon Street	Gooseberry Road	Dead End	249	12
Dr. Marcus Wheatland		Pond Avenue	1,505	36
Eadie Street	Gibbs Avenue	Whitwell Avenue	357	26
<b>Equality Park West</b>	Gould Street	Pond Avenue	238	33
Extension Street	Spring Street	Thames Street	571	16
Gooseberry Road	Carroll Avenue	Binney Streeet	445	20
Hall Avenue	Warner Street	Van Zandt Avenue	948	25
Hammersmith Road	Harrison Avenue	Brenton Road	3,430	21
Hunt Court	Spring Street	Dead End	80	19
Jones Street	King Street	Bellevue Avenue	524	26
Kempsen Street	Eustis Avenue	Holten Avenue	413	24
Leal Terrace	Maple Avenue	Girard Avenue	440	26
Malbone Road	Admiral Kalbfus Road	Van Zandt Avenue	3,019	23
Market Square	Americas Cup Avenue	Dead End	536	64
Newport Avenue	Broadway	Channing Street	1,027	23
North Champlin Place	Ellery Road	Kay Street	738	26
Ocean Avenue	Castle Hill Avenue	Kings Beach Road	6,629	25
Pond Avenue	Warner Street	Dr. Marcus Wheatland Blvc	922	30
Robinson Street	Whitwell Avenue	Gobbs Avenue	402	25
S Baptist Street	Thames Street	Spring Streeet	590	18
Smith Avenue	Malbone Road	Bedlow Avenue	880	21
Spring Street	Morton Avenue	Memorial Boulevard	4,203	25
Spring Street	Touro Street	Broadway	790	27
Thames Street	Americas Cup Avenue	Morton Avenue	4,270	23
Thames Street	Marlborough Street	Washington Square	311	22
Thurston Avenue	Smith Avenue	Broadway	1,721	23
Tilden Avenue	Warner Street	Dr. Marcus Wheatland Blvc	988	16
Van Zandt Avenue	Farewell Street	Malbone Road	2,449	24
Watson Street	Gibbs Avenue	Whitwell Avenue	340	25
Whitwell Avenue	Bliss Road	Watson Street	1,106	25





# DEPARTMENT OF PUBLIC SERVICES (continued)

### Additional Achievements:


 Work to begin in summer 2010 on Seawall Improvements on Ocean Drive and Wellington Ave., pavement surface maintenance via chip sealing, traffic signal upgrades to LED bulbs for energy efficiency.

### Challenges:

• Hurricane Irene (Aug., 2011) ~ Weather and the clean up associated with Hurricane Irene slowed some projects for a short time. There were, however, no fiscal issues to deal with this year that delayed anything.


### Honors and Awards:

- Bill Riccio, Director of Public Services, was appointed by the Transportation Research Board (TRB) to serve on a National Cooperative Highway Research Program (NCHRP) Project Panel #15-45 entitled "Update of the AASHTO Guide for the Planning, Design and Operation of Pedestrian Facilities."
- The American Public Works Association designated Bill Riccio, Director of Public Services as a member of their inaugural class of Public Works Leadership Fellows through the Donald C. Stone Center for Leadership Excellence in Public Works (one of 96 in the country.) (Oct., 2011)





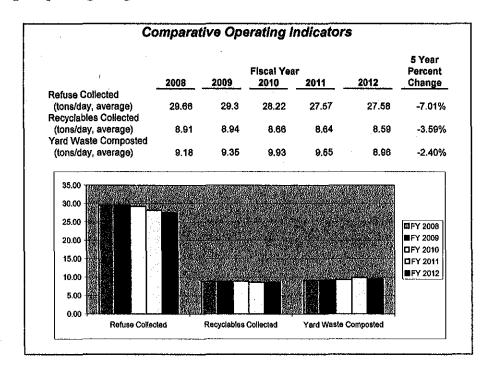
## **DEPARTMENT OF PUBLIC SERVICES Division of Solid Waste Collection & Disposal**





**FY 2012 Goal**: To decrease the amount of waste for which the city pays a tipping fee of \$32/ton at Rhode Island Resource Recovery Corporation by researching and implementing programs to increase the amount of yard waste diverted to composting.

Accomplishment: Note: Per the Director of Recycling Services at Rhode Island Resource Recovery Corporation (RIRRC), over the past four years, the region has seen a 20% decrease in solid waste produced as a result of decreased spending due to the poor economy. Recycling has stayed steady because many household staples come in recyclable packaging. The economy has also had an effect on recyclables as more and more people started making things from scratch, reusing things, repairing things, etc.



**FY 2012 Goal:** Increase the amount of leaves and yard waste disposed of through a composting program by 10%, from 1100 tons diverted to composting to 1200 tons composting.

PERFORMANCE MEASURES	FY 2008 ACTUAL	FY 2009 ACTUAL	FY 2010 ACTUAL	FY 2011 ACTUAL	FY 2012 ACTUAL
Tons of leaves and yard waste diverted to					
composting	1194.75	1215.02	1267.43	1257.24	1203.23

## **DEPARTMENT OF PUBLIC SERVICES Division of Urban Tree Management**

Contact Info:

Scott Wheeler, Tree and Parks Supervisor

Email: swheeler@cityofnewport.com


Telephone:



As our response to requests of the Citizen Focus Groups held in May, 2008, and in recognition of Newport's continued recognition as Tree City USA, this is the second year we are reporting performance on the City's urban tree management.

#### Accomplishments:

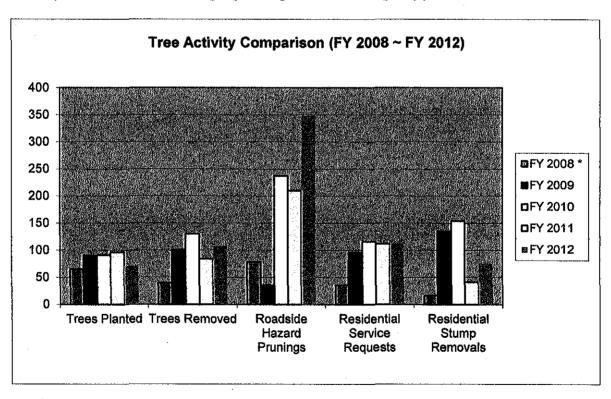
- Newport's spring and fall street-planting programs added 92 new trees in FY2012 including 60 bare root trees. Balled and Burlap tree plantings focused on the restocking of trees in public parks with the majority of trees sponsored as commemorative trees through the Newport Tree Society
- The seventh annual planting of daffodils in Newport with 18,000 on the Cliff Walk north of Shepard Ave
- In support of Arbor Day members of the Edward King House Senior Center assisted with the planting of a Green European Beech in Aquidneck Park to replace trees lost to storms and disease. The planting was in honor of the 100th Anniversary of Mr. King's Christmas gift of the property as a public park and playground for the people of Newport
- City staff worked in partnership with the Newport Tree Society to launch the Newport
  Arboretum project <a href="http://newportarboretum.org/home/">http://newportarboretum.org/home/</a>. The project that establishes
  Newport has the first city wide Arboretum was kicked off with a week of activities
  including kids activities, tree walks, garden tours and lectures.



# DEPARTMENT OF PUBLIC SERVICES Division of Urban Tree Management (continued)

#### Challenges:

- A root disease called phytophthora has resulted in the death of hundreds of public and private European beech trees. The disease destroys the tree cambium system with the first signs being a dark brown oozing on the smooth gray bark. The disease has been a problem for a number of years but successive wet springs have accelerated the decline with the loss of four massive old beech trees in Aquidneck Park within a year. The sheer size of the trees makes removal and replacement a costly endeavor.
- The double punch of Hurricane Sandy followed by the heavy freezing snow in the Nemo Blizzard resulted in extensive damage to public trees. Beyond structural damage from high winds severe coastal flooding killed many specimen trees in coastal parks and in flooded portions of the Point neighborhood. The heavy frozen snow brought down many evergreens and fine branched flowering trees in good health with no pre-existing structural defects. Removals in hazard pruning extend the remainder of the fiscal year and full restoration including replanting will take a couple of years.





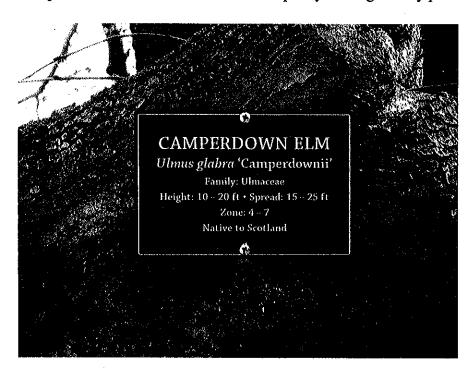
# DEPARTMENT OF PUBLIC SERVICES Division of Urban Tree Management (continued)

#### Four Standards of Tree City USA:

- 1. A Tree Board or Department
  - a. Newport Tree Commission
  - b. Buildings & Grounds Division of Urban Tree Management program
- 2. A Tree Care Ordinance
  - a. Chapter 12.36
- 3. A Community Forestry Program With an Annual Budget of at Least \$2 Per Capita
  - a. Of the City's total General Fund expenditures, the Division of Urban Tree Management utilized 0.29% (0.29% in FY 2011; 0.29% in FY 2010) to perform their duties or a per capita cost to citizens (per 2010 census) in FY 2012 of \$9.00 (\$9.00 in FY 2011).
- 4. An Arbor Day Observance and Proclamation
  - a. Held as Aquidneck Park on April 26, 2013

#### **Arboretum Tree Tags**

The Newport Tree Society with the assistance of the City of Newport received an America the Beautiful Grant to purchase and install 300 Arboretum quality tree tags in city parks.



Further information on Newport's trees can be found at www.newportarboretum.org and at <a href="https://www.ritree.org">www.ritree.org</a>

#### **DEPT. of PLANNING and DEVELOPMENT**

Contact info:

Paul Carroll, Dir. of Civic Investment Email: <u>PCarroll@cityofnewport.com</u>

Telephone: (401) 845-5450



<u>Scope of Operations</u>: The mission of the Department of Planning, Zoning, Development, and Inspections is to plan for orderly growth and development, ensure compliance with construction, zoning and nuisance codes and to protect public health, safety and welfare within the community. The Department serves as a one-stop shop for land development review and regulations for building, housing, electrical, plumbing, mechanical, zoning (certificates, variances, special uses and historic), subdivisions, site plans and development plan proposals within the City of Newport.

<u>Use of Resources</u>: The Department of Planning and Development employs 4 full time employees. Of the City's total fund expenditures, as offset by the City's annual Community Development Block Grant revenue, the Department of Planning and Development utilizes .40% (.55% in FY 2011; .55% in FY 2010) to perform their duties – or a per capita cost to citizens (per 2010 census) in FY12 of \$12.60 (\$17.02 in FY 2011; \$16.15 in FY 2010). In terms of a median home valued at \$350,000, \$13.94 of the annual property tax bill in 2012 of \$3,476 funded the Department of Planning and Development.



FY 2012 Goal: Develop and coordinate long and short-range plans and efforts for the community and review and make recommendations for proposed plans and development to promote Newport as a healthy, prosperous and desirable living community.

PERFORMANCE MEASURES	FY 2010	FY 2011	FY 2012
	ACTUAL	ACTUAL	ACTUAL
Number of public meetings held on the Comprehensive Plan	14	21	6
PERFORMANCE MEASURES	FY 2010	FY 2011	FY 2012
	ACTUAL	ACTUAL	ACTUAL
Number of zoning amendments completed to be consistent			

## DEPT. of PLANNING and DEVELOPMENT (Continued)



#### Additional Achievements:

- Comprehensive Land Use Plan Update (CLUP): The Department presented initial draft text to the Planning Board for the following Elements: Housing, Economic Development, Open Space/Recreation, and Circulation. Staff members conducted field investigations as part of an effort to update the existing land use maps. Coordination with other departments is ongoing to update information regarding City facilities and properties.
- Pell Bridge Realignment Project: With the pending Pell Bridge Realignment, the City has applied for Statewide Planning Grant funds for a study of economic growth, development, and intermodal transportation facilities in the affected areas. Along with the possible acquisition of the former Navy Hospital property, the bridge realignment is providing Newport with an unparalleled opportunity to create managed growth in the City's best interests, and reconnect neighborhoods in the City's North End.
- Development of City-owned land on J. T. Connell Highway: The City continues to receive \$25,000 annually from Coastal Extreme Brewing (CEB) plus property taxes for the 1.5 acre lot. Interest in the remaining 3.7 acre parcel behind Coastal Extreme Brewing (CEB) has resulted in contact from several companies. The BankNewport headquarters development has not yet been constructed, but the City receives \$80,000 in lease payments annually plus property taxes for the 5 acre lot. A meeting has been requested with BankNewport to discuss future development. Interest has also been generated regarding City owned surplus school properties, and contact is ongoing with interested parties.

#### Challenges:

• The "Director of Planning and Economic Development" position was vacated in January and the position was not filled during the remainder of FY 2012.

## **DEPT. of PLANNING and DEVELOPMENT** (Continued)





North End

The Newport Planning Board and the Department of Planning and Economic Development initiated the City of Newport's Broadway Streetscape & Traffic Calming Improvements Project. The public was encouraged to attend public meetings held on October 1, 2009 and April 26, 2010 to express their views and desires for the future Broadway Streetscape & Traffic Calming Improvements Project. Summaries of those public meetings is located at: <a href="http://www.cityofnewport.com/broadwaystreetscape/pdf/Responses\_Hearing.pdf">http://www.cityofnewport.com/broadwaystreetscape/pdf/Responses\_Hearing.pdf</a> and

http://www.cityofnewport.com/departments/planning-development/pdf/public-meeting\_04-26.pdf, respectively.

The Final Report on the City of Newport's Broadway Streetscape & Traffic Calming Improvement Project is located, in two parts, at:

http://www.cityofnewport.com/broadwaystreetscape/pdf/Streetscape\_Final\_Submission-Part1.pdf

<u>http://www.cityofnewport.com/broadwaystreetscape/pdf/Streetscape\_Final\_Submission-Part2.pdf</u>

#### **DEPT. of ZONING and INSPECTIONS**

Contact info:

William Hanley II, Building Official Email: WHanley@cityofnewport.com

Telephone: (401) 845-5463

Scope of Operations: The mission of the Department of Zoning and Inspections is to ensure compliance with construction, zoning and nuisance codes and to protect public health, safety and welfare within the community. The Department serves as a one-stop shop for land development review and regulations for building, housing, electrical, plumbing, mechanical, zoning (certificates, variances, special uses and historic) within the City of Newport.

Use of Resources: The Department of Zoning and Inspections employs 10 full time employees. Of the City's total fund expenditures, the Department of Zoning and Inspections utilizes 1.02% (0.94% in FY 2011; 0.95% in FY 2010) to perform their duties — or a per capita cost to citizens (per 2010 census) in FY12 of \$32.18 (\$29.35 in FY 2011; \$28.04 in FY 2010). In terms of a median home valued at \$350,000, \$35.62 of the annual property tax bill in 2012 of \$3,476 funded the Department of Zoning and Inspections.

52)34% of eitizens responding to our 2009 Giffzen Strivey (30)5% in 2006) were satisfied with the overall quality of Planning Zoning Development & Inspections, with the biggest concerns being enforcing

FY 2012 Goal: Increase enforcement of nuisance regulations and code compliance to protect and promote the health, safety and welfare of the community.

PERFORMANCE MEASURES	FY 20 ACTU		FY 2000 ACTUA			FY 2012 ACTUAL
Percent increase of municipal inspections  Actual # of inspections:	14.6	77% 428	3.00 44			
PERFORMANCE MEASURES	FY 2008 ACTUAL		2009 TUAL	FY 2010 ACTUAL	FY 2011 ACTUAL	FY 2012 ACTUAL
Percent increase of housing inspections Actual # of inspections:	28.94% 680		0% 680	17.79% 801	29.34% 1036	
PERFORMANCE MEASURES					FY 2011 ACTUAL	FY 2012 ACTUAL
Number of permits issued					2,958	3,292
PERFORMANCE MEASURES		<del></del>			FY 2011 ACTUAL	FY 2012 ACTUAL
Number of noise violations cited					60	84

#### DEPARTMENT OF RECREATION

Contact info:

Edward Harrigan, Administrator

Recreation

Email: EHarrigan@cityofnewport.com

Telephone: (401) 845-5806



<u>Scope of Operations</u>: The Department of Recreations is responsible for all recreation programming and activities management. It actively services the entire community through its various recreation and sports activities, & sports facilities, overseeing Martin Recreation Center, Cardines Baseball Field, Freebody Park sports complex, and an outdoor skatepark.

<u>Use of Resources</u>: The Department of Recreation employs 4 full time employees. Of the City's total General Fund expenditures, the Department of Recreation utilized 0.54% (0.77% in FY2011; 0.75% in FY 2010) to perform their duties – or a per capita cost to citizens (per 2010 census) in FY12 of \$18.93 (\$23.93 in FY 2011; \$22.29 FY 2010). In terms of a median home valued at \$350,000, \$17.10 of the annual property tax bill in 2012 of \$3,476 funded the Department of Recreation.


79.47%62.8%30fcjnizerksjesponding to our 2009(Clitzen Survey (62.8%311.2006) were satisfied with the overall quality of Parks, Reoreation & Tourism services, with the biggest concent being the condition of City beaches

FY 2012 Goals: To provide healthy and positive recreation programs and community events that will meet the leisure needs of the citizens of Newport; To provide oversight to the scheduling of all sports and facilities and City parks in a safe, financially sound, and responsible manner.

#### Accomplishments:

- Staff effort successfully secured sponsorships for all Children's and Family Night Performances at Easton's Beach at \$0 cost to taxpayers;
- Newport Recreation Department revenue for FY2012 increased 13.15% over FY 2011 despite the reduction of 1 full time staff member.
  - Newport families increased need for high quality, low cost, year round programs;
  - Staff efforts to increase sports facility rentals during non-program or school use time.


## DEPARTMENT OF RECREATION (Continued)






#### Challenges:

- The poor economy has increased requests for scholarship aid while the Recreation Department goals include increased revenue;
- Absence of advertising budget required most program information to be disseminated solely by email, city website and school handouts;
- Level funding of part time/seasonal staff limits the number of new programs that can be offered.





#### Awards:

• Recreation Supervisor Carol Mureddu was selected to RI Recreation & Parks Association's Executive Committee;



- Newport Recreation was awarded URI Nutritional Education Grant for summer camps;
- Newport Recreation was awarded U.S.T.A. Grant for 10+ Under Tennis.

#### DEPARTMENT OF ECONOMIC DEVELOPMENT

Created by ordinance in 2007, the Department of Economic Development is responsible for managing three of the City's enterprise funds. These three are the Maritime/Harbor Fund, the Easton's Beach Fund and the Parking Fund. The Department of Economic Development is also the City's liaison to the local business community and is an advocate for programs and projects enhancing Newport's value as a heritage tourism destination.

The Department of Economic Development manages the revenue-generating properties below.

• The Easton's Beach and the Easton's Beach Rotunda Ballroom;







• The City's Harbor Facilities;





• King Park Auto & Trailer Parking, Boat Launch and Permit Information;







- The Mary Street Parking Lot, Gateway Visitor's Center & Garage
- Permits for Movie, Television and Photography Productions.















Contact info:

Erik Reis, Beach Manager

Email: EReis@cityofnewport.com

Telephone: (401) 845-5813

Scope of Operations: This program provides for the operation and maintenance of the public facilities at Easton's Beach. It includes safety oversight of swimmers by state certified Lifeguards, beach cleaning and raking, and water quality testing. It also includes the rental administration of the Rotunda ballroom and the operation of the Carousel, seasonal bathhouses, beach store, Beach Bounce and numerous community special events. Other free public amenities such as children's playground, Skateboard Park, restrooms and showers, and picnic shelter are the responsibility of this fund as well.

Easton's Beach Fund also includes the oversight of the lease of the snack bar and vending cart concessions, and the Save the Bay Aquarium and Education Center.

Beach Operations – responsibilities include operation and security of the City's public beach facilities at Bailey's East Beach and the operation and maintenance of the restrooms at King Park.

FY 2012 Goal: To continue to upgrade and improve beach facilities to increase revenue at Easton's Beach through new and repeated patron visits and to provide safe and clean facilities.

#### Accomplishment:

PERFORMANCE MEASURES	FY 2010 ACTUAL	ACTUAL	ACTUAL
Total Number of Rotunda Ballroom facility	72	83	146
% variance of facility rentals	Base Line	15.28%	75.90%

PERFORMANCE MEASURES	2010 Season ACTUAL	2011 Season ACTUAL	2012 Season ACTUAL
Total number of season parking sticker sales	952	941	941
% annual variance of season parking sticker sales	Base Line	-1.16%	0.00%

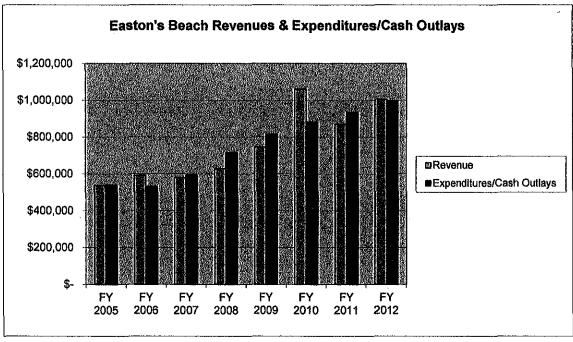
## EASTON'S BEACH (Continued)

#### Challenges:

• Infrastructure challenges resulting from multiple years of neglect.

#### Awards:

- Newport, RI was voted #4 by Yankee Magazine as one of New England's 25 Best Beach Towns http://www.yankeemagazine.com/article/features/best-beach-towns-new-england
- Easton's Beach was voted #4 by Wikia in its Top 10 New England Beaches http://top10.wikia.com/wiki/New England Beaches



FY 2010 Revenue includes a transfer of \$92,288 from the General Fund







#### **MARITIME FUND**



Scope of Operations: The Maritime Fund provides for the operation of the Newport Harbor. It is responsible for enforcement of ordinances and state and federal boating laws pertaining to the operation of commercial and pleasure craft within the harbor and surrounding public waters. This fund operates the public piers and public dinghy docks throughout the harbor and operates the Perrotti Park ferry, cruise ship docks and the Harbormaster building with public restrooms.

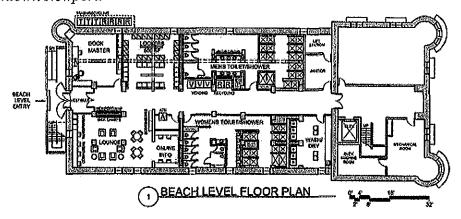
FY 2012 Goal: Initiate state mandated inspection system of vessels for discharge related infractions by inspection of 50 vessels.

Accomplishments:


PERFORMANCE MEASURES	ACTUAL	FY 2009 ACTUAL	FY 2010 ACTUAL	FY 2011 ACTUAL	FY 2012 ACTUAL
Number of State mandated inspections	56	53	47	60	52

#### **Additional Achievements:**

- Maritime Center: Opened on time on Memorial Day 2012. Funding provided by Boating Infrastructure Grant (Tier 2) as well as matching funds from the Maritime Fund . Provides the boating public with a clean facility for laundry, showers, and heads. Also provides internet access and information for guests;
- Tall Ship Mooring Repair Project: All nine of the Cities large yacht moorings were hauled inspected and repaired. Funds provided by the Maritime Fund Capitol Program;
- Perrotti Park Transient Docks: Opened on time on Memorial Day 2012. Funding provided by Boating Infrastructure Grant as well as matching funds from the <aritime Fund. Provides the boating public with short term tie up dock at reasonable cost in downtown Newport.



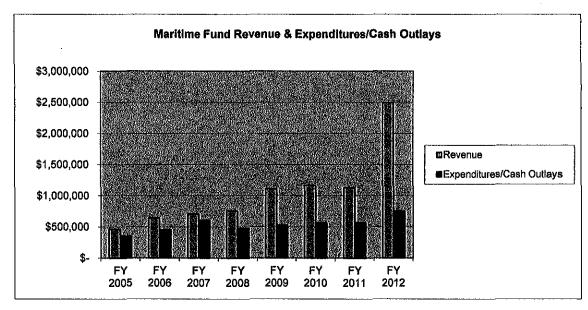
## MARITIME FUND (continued)




The Queen Mary II visited Newport in October, 2009 & 2011

#### **Challenges:**

- Changes to administrative staffing presented challenges in customer service as well as record keeping
- Derelict boat ordinance tested and vessel was removed however final disposal remains a challenge.
- Inner Harbor Anchorage continues to be a challenge with respect to vessels being left unattended.




#### **PARKING FUND**



Scope of Operations: The Parking Fund oversees the parking contracts for Gateway and Mary Street public parking lots, on street meter parking, review of parking violation agreements; assistance to vendors, businesses and other agencies with occasional requests for special parking considerations; maintenance and capital improvements for the lots and associated public restrooms. Functions also include coordination of special event management related to lot and on-street parking.

The Parking Fund provides the public with safe, convenient and appropriate parking within the City of Newport. Further, it maximizes accessibility to each resident, business, and attraction with the increased availability of parking and decreased traffic congestion by controlling parking eligibility and providing public fee parking. Working as a team to ensure the effective management of this resource, efforts for this fund are shared by Police and Economic Development.

It is highly recommended that visitors park at the Newport Visitors Information Center on America's Cup Boulevard, at the gateway to the City.



The Newport Visitors Information Center has parking for 480 cars at very reasonable prices and also serves as the City's primary public transportation hub.








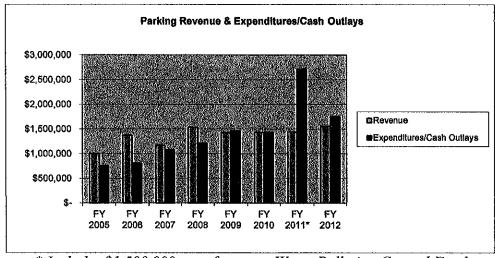
## PARKING FUND (continued)

#### Accomplishments:

- Completed repairs to the Gateway Parking garage, including replacement of all construction joint sealants on the parking decks and application of a waterproofing sealer to all horizontal and vertical concrete surfaces. Deteriorated concrete in several areas was also repaired and several cracks were routed and sealed. All work included a five year warranty on labor and materials.
- Prepared an RFP for the management of the city's parking meters which resulted in the award of a new contract that included deployment of new "smart" meters throughout the city. The new smart meters, which accept credit cards, generated 37% more revenue during the 2012 parking season compared to 2011.
- Replaced the single-space meters in the Long Wharf lot with a multi-space meter that accepts coins, bills and credit cards and reduced operational costs by 58%.
- ADA Improvements: Resolved ADA deficiencies at the Mary St. Restroom







\* Includes \$1,500,000 transfer out to Water Pollution Control Fund

#### **DEPARTMENT OF UTILITIES**

Contact info:

Julia Forgue, PE, Director of Utilities Email: <u>JForgue@cityofnewport.com</u>

Telephone: (401) 845-5601



Located at 70 Halsey Street, the **Department of Utilities** is comprised of two divisions, the **Water Division** and the **Water Pollution Control Division**. Both the Water Division and Water Pollution Control Division operate as enterprise funds of the City.

The Department of Utilities, although a City Department of the City of Newport, is regulated by state and federal agencies in addition to City policies and procedures. The management and operation of each Division is supported by the revenue received from its respective billings.

Certain City Departments provide services that are integral to the operation of the Department of Utilities; examples include the Finance Department and City Solicitor's Office. The City's costs associated for providing these services are allocated to both the Water Fund and Water Pollution Control Fund.

The **Water Division** operates and manages the source water reservoirs, treatment plants, storage tanks and distribution system. The City's water distribution system also services the Town of Middletown and a small portion of the Town of Portsmouth. We also sell water wholesale to the Portsmouth Water and Fire District and Naval Station Newport.

The Water Division is responsible for providing drinking water that meets standards established by the US Environmental Protection Agency (EPA) and the Rhode Island Department of Health (RIDOH). The Water Division is licensed by the RIDOH as a Public Water Supplier, License # 1592010. The Water Division is also required to report to the Rhode Island Water Resources Board.

The revenue and rate structure for the Water Division is regulated by the Rhode Island Public Utilities Commission. The Water Division staff is committed to providing our customers the safest and most reliable drinking water possible.

The **Water Pollution Control Division** is responsible for providing wastewater collection and treatment for the residents of Newport. In addition we provide wastewater treatment on a wholesale basis to the Town of Middletown and Naval Station Newport. The Water Pollution Control Division also manages the storm drainage system within the City.

The sanitary sewer collection system, storm drain system, and waste water treatment facility are operated and maintained in accordance with a service contract with United Water, Inc. The City and United Water are issued a Rhode Island Pollutant Discharge Elimination System (RIPDES) Permit # RI0100293 to operate the wastewater facilities.

The sewer use charge is established by the City Council. Services for wastewater treatment for the Town of Middletown and Naval Station Newport are invoiced in accordance with contractual agreements. The Water Pollution Control Division is responsible for operating the wastewater and storm drainage systems in accordance with regulations established by the US EPA and the Rhode Island Department of Environmental Management.

#### WATER POLLUTION CONTROL



The City's wastewater treatment, pumping stations, two combined sewer overflow facilities and sanitary sewers, and storm drainage system are operated and maintained by the City's contractor United Water.

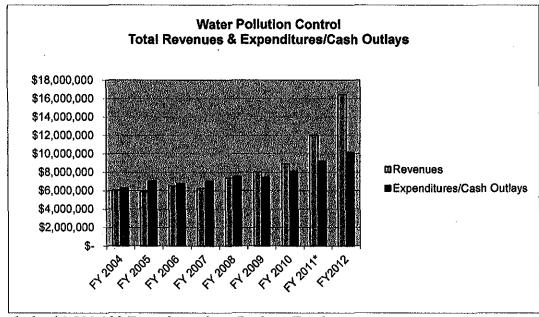


FY 2012 Goal: To ensure effective storm water management.

Accomplishment: 2,580 catchbasins were cleaned and 47 catchbasins were repaired during FY 2012

FY 2012 Goal: To provide efficient sewage and storm water disposal services.

Accomplishment: The Department is proceeding with the corrective action plan detailed within the Consent Decree with Rhode Island Department of Environmental Management (DEM) regarding approach to mitigate, with ultimate elimination of, combined sewer overflows (CSO).



<sup>\*</sup> Includes \$1,500,000 Transfer in from Parking Fund

#### WATER FUND



The Newport Water Division (NWD) is a division of the City of Newport's Department of Utilities and is responsible for the operation and maintenance of the system. The NWD operates as an enterprise fund and is responsible for its own financial accounting independent of the overall City budget. Newport Water is regulated by the Rhode Island Public Utilities Commission.

Newport Water draws its water supply from nine surface reservoirs. The raw water is treated at one of the two water treatment facilities - Station 1 Plant in Newport or Lawton Valley Plant in Portsmouth. Newport Water maintains a distribution system which services Newport, Middletown and a small section of Portsmouth. In addition, Newport Water provides water wholesale to the Portsmouth Water & Fire District and Naval Station Newport.


On April 18, 2011, the City of Newport, Department of Utilities, Water Division filed an application to increase its rates with the Rhode Island Public Utilities Commission (RIPUC) an application to increase rates, as part of a multi year rate plan, to our customers. The application resulted in PUC Docket 4243. The impact of the proposed rate increases on all our customers will vary based on consumption. The requested rate increase is required for debt service, capital projects and operation and maintenance expenses. The Newport Water Division will be implementing an extensive capital improvement plan over the next five years. The most significant component of the capital improvement plan is the construction of a new water treatment plant at Lawton Valley and the significant improvements to the treatment processes at the Station 1 water treatment plant on Bliss Mine Rd.

The Water Fund is regulated by the Rhode Island Public Utilities Commission (RIPUC). All user rates must be approved by the RIPUC. In preparation for a rate filing, the City of Newport starts with the cost of service for a test year. A cost of service rate model is then developed for the proposed rate year. The rate request is filed with the RIPUC who, along with eligible intervenors, can request additional information. A settlement may be reached and approved by the RIPUC or the request may go to a full hearing. Docket 4243 was resolved by a settlement agreement.

The PUC requires the Water Fund to maintain restricted cash accounts for chemicals, electricity, debt service, capital, retiree accrued benefits buyout and retiree health insurance increases. The City is required to fund the accounts on a monthly basis in an amount sufficient to pay for the cost of the respective item; for example the approved amount of chemical expenditures for the year is divided by 12 and that becomes the required monthly contribution. The City can then reimburse the water fund checking account from the restricted accounts for eligible expenses also on a monthly basis. The required funding amounts are agreed to as part of the Order for Docket 4243.

## WATER FUND (Continued)





FY 2012 Goal: Inspect one-hundred percent of our public fire hydrants and make necessary repairs within five days.

Accomplishment: As part of the Fall 2010 Fire Hydrant Winterization & Inspection Program the total number of public fire hydrants in the Newport Water distribution system were inspected. Repairs were made as required. This includes 617 hydrants in Newport; 408 hydrants in Middletown; and 9 hydrants in Portsmouth.

FY 2012 Goal: To coordinate all activities of the Water Division to maintain safe and adequate supply reservoirs; to ensure quality drinking water to our customers by complying with the requirements of State and Federal agencies; to invest a prudent budget where system improvements are necessary and toward preventative maintenance; and to communicate effectively with the Public.

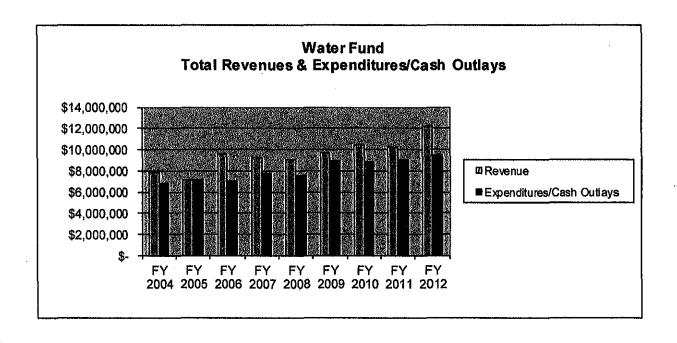
Accomplishment: No Violations of the Safe Drinking Water Act (SDWA) in FY12.

Accomplishment: The 2011 CCR was mailed to all users in May, 2012

#### Additional Accomplishments:

- The City awarded the Design Build Project for improvements to the Station 1 and Lawton Valley water treatment plants. The value of the contract is approximately \$67 million
- The City substantially completed the conversion of the water meters to a radio read meter system. By the end of FY 2012 there were approximately 200 accounts out of 14,500 that required to be converted to the new system.

## WATER FUND (Continued)



#### **GLOSSARY**

Ad valorem tax – A tax based on the value of real estate or personal property.

<u>ASP</u> - An application service provider (ASP) is a business that provides computer-based services to customers over a network. The application software resides on the vendor's system and is accessed by users through a web browser using <u>HTML</u> or by special purpose client software provided by the vendor.

<u>Balanced scorecard</u> — An approach using multiple measures to evaluate managerial performance. These measures may be financial or non-financial, internal or external, and short-term or long-term. The scorecard allows a determination as to whether a manager is achieving certain objectives at the expense of others that may be equally or more important.

<u>Budget</u> – Quantitative plan of activities and programs expressed in terms of assets, liabilities, revenues, expenses (or expenditures), and in some cases, outputs or outcomes. A performance-based budget may express the organizational goals in terms of specific financial and operating objectives.

<u>Chloramines</u> - disinfectants used to treat drinking water. Chloramines are most commonly formed when ammonia is added to chlorine to treat drinking water. The typical purpose of chloramines is to provide longer-lasting water treatment as the water moves through pipes to consumers. This type of disinfection is known as secondary disinfection. Chloramines have been used by water utilities for almost 90 years, and their use is closely regulated. More than one in five Americans uses drinking water treated with chloramines. Water that contains chloramines and meets EPA regulatory standards is safe to use for drinking, cooking, bathing and other household uses.

<u>Comprehensive Annual Financial Report (CAFR).</u> Financial report that contains, at a minimum, three sections: 1) Introductory, 2) financial, and 3) statistical, and whose financial section provides information on each individual fund and component unit.

Consumer Confidence Report (CCR) - In 1996, Congress amended the Safe Drinking Water Act by adding a provision requiring all community water systems to deliver a brief annual water quality report. The annual report is referred to as a Consumer Confidence Report (CCR). Starting in 2000 and the years that follow, Newport Water must deliver its report for the previous calendar year to consumers by July 1.

The CCR includes information on our source water, the levels of any detected contaminants for the calendar year, compliance with drinking water rules, plus some educational material. The content of the CCR is regulated by the Rhode Island Department of Health (RIDOH) and United States Environmental Protection Agency (USEPA).

The CCR is developed in accordance with the EPA guidance document which explains all of the requirements for report content, format and distribution.

<u>CDBG</u> – An acronym for The Community Development Block Grant, one of the longest-running programs of the U.S. Department of Housing and Urban Development, funds local community

development activities such as affordable housing, anti-poverty programs, and infrastructure development.

<u>CIP</u> – Capital Improvement Program. The purpose of the CIP is to provide a realistic and predictable projection for the cost of providing facilities maintaining infrastructure, and providing equipment to meet service needs.

<u>CRMC (RI)</u> – Rhode Island Coastal Resources Management Council. The Coastal Resources Management Council is a management agency with regulatory functions. Its primary responsibility is for the preservation, protection, development and where possible the restoration of the coastal areas of the state via the issuance of permits for work with the coastal zone of the state.

<u>CSO</u> - A combined sewer overflow, or CSO, is the discharge of wastewater and stormwater from a combined sewer system directly into a river, stream, lake or ocean. Combined sewers can cause serious water pollution problems due to combined sewer overflows, which are caused by large variations in flow between dry and wet weather. This type of sewer design is no longer used in building new communities, but many older cities continue to operate combined sewers.

<u>Department</u> – A separate part, division, or branch of an organization, government, business or school.

<u>**DUI**</u> – Driving under the influence of alcohol is the act of operating a motor vehicle after having consumed alcohol, or other drugs, to the degree that mental and motor skills are impared.

<u>Effort</u> – The amount of financial and non-financial resources (in terms of money, material, and so forth) that are applied to producing a product or providing a service (output).

<u>Efficiency measure</u> — The relationship between efforts (or inputs) to outputs or outcomes. Measured by indicators of the resources used or cost per unit of output or outcome. A resource-usage concept, also with a least-cost notion, that is concerned with maximizing outputs at minimal cost or using minimum resources.

<u>Enterprise Resources Planning System</u> - is a company-wide computer software system used to manage and coordinate all the resources, information, and functions of a business from shared data stores.

<u>Evaluation</u> – A careful examination, analysis, or appraisal; an examination of the reasons or causes of results.

<u>Expenditures</u> – An outflow of current financial resources for current operations, capital outlays, or long-term debt principal retirement and interest.

<u>Fiscal Year</u> – A 12-month period for which an organization plans the use of its funds. The City of Newport's Fiscal Year begins July 1<sup>st</sup> and ends June 30<sup>th</sup>. Abbreviation: FY.

<u>General Fund</u> – City's primary operating fund. It accounts for all resources of the general government, except those that are required legally or by sound financial management to be accounted for in another fund.

<u>GIS</u> - Geographical Information System. A GIS is any system that captures, stores, analyzes, manages, and presents data that are linked to location. In the simplest terms, GIS is the merging of cartography and database technology. GIS systems are used in cartography, remote sensing. Land surveying, utility management, photogrammetry, geography, urban planning, emergency management, navigation, and localized search engines.

<u>Goal</u> – The condition or state that one is striving to achieve. Usually long-term and may be beyond what might reasonable be expected to be achieved within one year.

<u>HVAC</u> – An acronym that stands for "heating, ventilating, and air conditioning". HVAC is sometimes referred to as *climate control* and is particularly important in the design of medium to large industrial and office buildings.

<u>Input measure</u> – Resources (i.e. expenditures or employee time) used in producing an output or outcome.

<u>NETS Program</u> – Newport Emergency Telecommunications System, funded through various federal and state Law Enforcement and Homeland Security grants. Funding allows for the upgrade of the radio equipment in the Police Department's Dispatch Center and its Emergency Operations Center.

<u>Outcome measure</u> – Indicators of actual impact or effect upon stated condition or problem. They are tools to assess the effectiveness of a department's performance and the benefit derived from it. An outcome measure is typically expressed as a percentage, rate or ratio.

<u>Output measure</u> – Completed activities usually referring to internal activity – the amount of work done within the organization. Outputs indicate the workload of the organization. The number of people receiving a service and the number of services being delivered are often used as measures of output.

<u>Part 1 Crimes</u> – Include Murder, Manslaughter, Rape, Robbery, Aggravated Assault, Burglary (both Residential and Commercial), Larceny, Auto Theft and Arson.

<u>Part 2 Crimes</u> – Include Other Assaults, CCW, Family Offenses, Narcotics, Disorderly Conduct, Vandalism, all other crimes.

<u>Payment in lieu of taxes (PILOT)</u> – Payment that a property owner not subject to taxation makes to a government to compensate it for services that the property owner receives from the government that would normally be financed through property taxes.

<u>Performance Report</u> – An internal or external report conveying information about the results of an organization's services and programs.

<u>Per Capita</u> – Used to indicate the average per person for a given statistic (e.g. income, expenditures, etc.)

<u>PCI</u> – The Pavement Condition Index (PCI) is based on a visual survey of the pavement and a numerical index between 0 and 100 used to indicate the condition of a roadway. The PCI index defines the condition with 100 representing an excellent pavement.

<u>PUC</u> – Rhode Island Public Utilities Commission. The Public Utilities Commission comprises two distinct regulatory bodies: a three-member Commission and the Division of Public Utilities and Carriers. Although two distinct regulatory bodies, the Commission and Division generally operate in concert. This is evidenced by the Division's status as an indispensable party in all Commission proceedings, and the Division's statutory charge to enforce all directives of the Commission. Both entities may conduct inquiries, investigations and hearings to effectuate their respective duties. Both may issue orders that have the force and effect of law.

**RFP** – A Request for Proposal (RFP) is an invitation for suppliers, often through a bidding process, to submit a proposal on a specific commodity or service. This bidding process is one of the best methods for leveraging a company's negotiating ability and purchasing power with suppliers.

<u>RIDEM</u> – Rhode Island Department of Environmental Management. State agency responsible for programs affecting agriculture, air, coastal resources, fish and wildlife, forests, water resources and watersheds.

<u>RIDOH</u> – Rhode Island Department of Health. The Department of Health is a multifaceted state agency with broad-ranging public health responsibilities

<u>RIDOT</u> – Rhode Island Department of Transportation. State agency charged with construction, maintenance and inspection of a wide range of transportation infrastructure.

<u>Scope</u> – The programs or services covered by a report, or the extent of a report's coverage of an organization.

<u>Service efforts and accomplishments (SEA)</u> – Measures of the resources used, the effect of their use, and the efficiency with which they are used. These measures include measures of service efforts (the amount of financial and non-financial resources used), measures of service accomplishments (outputs and outcomes), and measures that relate efforts to accomplishments (efficiency).

<u>SRF</u> – State Revolving Fund. The Rhode Island Clean Water Finance Agency administers State revolving loan funds created under Title VI of the Federal Clean Water Act and its State counterpart. The Agency also administers the revolving loan fund created under the Federal Safe Drinking Water Act, as amended.

<u>Trihalomethane</u> – Trihalomethanes (THMs) are chemical components in which three of the four hydrogen atoms of methane (CH<sub>4</sub>) are replaced by halogen atoms. THMs are also environmental pollutants, and many are considered carcinogenic.

<u>UV Disinfection</u> – An Ultraviolet (UV) disinfection system transfers electromagnetic energy from a mercury arc lamp to an organism's generic material (DNA and RNA). The effectiveness of a UV disinfection system depends on the characteristics of the wastewater, the intensity of the UV radiation, the amount of time the microorganisms are exposed to the radiation, and the reactor configuration.





#### NESPMP Citizen Satisfaction Survey Results: Newport, RI

Five cities and towns in the New England States Performance Measurement Project (NESPMP) participated in their first online citizen satisfaction survey in the fall of 2009. The purpose of the survey was to determine what residents think of the services provided by their municipal government and how they view the quality of life in their town or city. The leadership of these participating towns believes that obtaining residents' views is critical to their ability to provide the best level of services while utilizing tax dollars most effectively and efficiently. The areas surveyed included public works, parks and recreation, police, fire, emergency services/rescue, public education, permitting and code enforcement, town management and administrative leadership. We hope the results of the survey will be analyzed and used to enhance the decision-making process and to indicate where there is need to improve the delivery of services and where the town is performing well.

The findings for Newport, RI, below are based on this online survey. Approximately 2,900 residents were sent postcards inviting them to participate. A total of 369 residents completed the survey for a response rate of about 12.7%. Among respondents, 79% have lived in Newport for 11 or more years, about 74% were employed outside the home, 62.2% were male, 51% were between the ages of 45-64, 95% were Caucasian, and about 71% had no children under the age of 18 currently living in their household.

The results indicate that in several areas, the majority of respondents are satisfied with Newport as a place to live and its quality of life and with the services provided by the city. Eighty-five percent of respondents were "very satisfied" or "satisfied" with the overall quality of life in Newport. Respondents were less satisfied with the city's efforts to attract businesses and jobs to the area (66% were "dissatisfied" or "very dissatisfied"). About 63% of respondents were satisfied with the overall appearance of Newport.

When respondents were asked to rate a variety of municipal services based on their own observations and experiences, high ratings went to the city's residential trash collection and recycling services, with 85% of respondents rating this service as "excellent" or "good." Seventy-seven percent of respondents rated the upkeep and appearance of city parks and recreation areas as "excellent" or "good." Lower ratings went to the condition of streets and sidewalks. About nineteen percent of respondents rated the condition of street and road surfaces

<sup>&</sup>lt;sup>1</sup> However, other citizens were informed of the survey as information on how to access the survey was published in the local newspaper and on local blogs. We do not know how many respondents were those that were contacted via postcard verse those that heard about the survey through these other channels. Therefore, it is difficult to determine a true response rate for Newport.

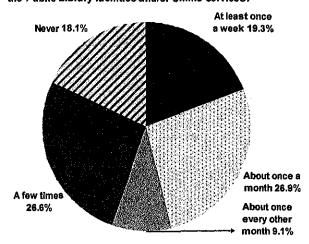
as "excellent" or "good," while another 24.6% rated them as "fair" and the remaining 57% said "poor" or "very poor." Twenty-two percent of respondents gave an "excellent" or "good" rating to their neighborhood sidewalks, 22% said "fair," and 50% said "poor" or "very poor." Seventythree percent of respondents said they "strongly agree" or "agree" that major roads/arteries are passable during or shortly after a winter storm event, while about 56% agreed that residential streets were passable the day after a winter storm event.

#### Respondents' Ratings of Various Municpal Services



Eighty-two percent of respondents have utilized the public library during the past year, and gave high satisfaction ratings to a number of services or features of the public library, especially library facilities. One-hundred percent of respondents with an opinion were "very satisfied" or "satisfied" with the accessibility to services and facilities, while 99.6% were satisfied with the cleanliness and maintenance of facilities. There was a bit less satisfaction with the variety of programs offered, where 93.5% of respondents were "satisfied" or "very satisfied," and with the quality of young adult programs and services offered (92.9%).

During the past 12 months, approximately how often have you or other members of your household used the Public Library facilities and/or online services?



About 43% of respondents or someone in their household had received assistance from the Police Department over the past year, and of these respondents, 79.3% were satisfied with the Police Department's response time, 75% were satisfied with the professionalism of staff, and 76.4% were satisfied with the quality of service provided.

About 28% of respondents or someone in their household had received assistance from the Fire Department over the past year, of which 22% received fire suppression services (72% received emergency medical services and 30% answered "other"). Of respondents who had contact with the Fire Department in the past year, 96.6% were satisfied with the department's response time, the professionalism of staff, and with the quality of service provided. Of the 24% of respondents who called 911 in the past year for emergency services, 92.3% were satisfied with the assistance received from the person who took their 911 call.

Almost half of respondents (48.8%) currently, or at some point, have or had children attend the public schools. The highest ratings were given to the student-teacher ratio, or class size (76% of respondents with an opinion were "very satisfied" or "satisfied), and with other activities, including athletics (73% satisfied) and other extracurricular activities (74.4% satisfied). Much lower ratings were given to the quality of curriculum (57.3% of respondents with an opinion were "very satisfied" or "satisfied") and with the administration at the district level (54.5% satisfied).

About 21% of respondents had applied for a building permit or had been a part of the permit process in the town during the past year. Of these respondents, 75% were satisfied with the ease of obtaining information and materials during the process; 79% agreed that town staff was knowledgeable about the overall process; and 82% of respondents with an opinion were satisfied with the inspection process.

The majority of respondents were dissatisfied with the leadership in Newport. About 68% of respondents with an opinion were "dissatisfied" or "very dissatisfied" with the leadership of elected officials in the city, while about 53% of respondents with an opinion were "very dissatisfied" or "dissatisfied" with the leadership of appointed officials. Respondents were also asked to rate their satisfaction with various town offices and departments that they have been in contact with over the past year. High ratings of users were given to Emergency Medical Services – Rescue (90.7% satisfied), the Fire Department (88.4% satisfied), and Recreational Department and Services (79.5% satisfied). Lower ratings were given to Economic Development (37.3% satisfied), Information Technology/ services (42% satisfied), and to the City Manager/ Administration office (44.7% satisfied).

Residents were generally satisfied with services but dissatisfied with elected officials and administrative leadership. This dichotomy seems to require further probing.

<sup>&</sup>lt;sup>2</sup> Respondents could check more than one option, so values may add up to more than 100%.

#### Feedback Form

Please take a moment to complete this form and give us your feedback on this report. Please email (esceppa@cityofnewport.com), mail it to Elizabeth Sceppa, Finance Dept., 43 Broadway, Newport, RI 02840, or fax it to: 401 848-5750. Your comments will help us to improve this report in the future. Thank you!

- 1) Was it clear to you from the report why this report is being done? Circle one: YES NO
- 2) Was it clear to you from the report what areas of city government would and would not be reviewed and discussed? Circle one: YES NO
- 3) Were the goals and objectives of the City of Newport departments discussed in the report clearly stated within the report? Circle one: YES NO
- 4) Was there enough information about each City department discussed in the report for you to form a reasonably complete picture of how each department uses resources (people and money)? Circle one: YES NO
- 5) Did the report include enough information on the key measures of performance for each department: Circle one: YES NO
- 6) Was the information from the citizen survey reported on in this report understandable to you as a reader? Circle one: YES NO
- 7) Was the information from the citizen survey reported on in this report useful to you as a reader? Circle one: YES NO
- 8) Was the report overall easy for you as a reader to understand? Circle one: YES NO
- 9) Was the report overall useful to you as a reader? Circle one: YES NO

How did you learn of this report?
How much time did you spend reading this report?
What part or parts of the report were the most interesting and useful to you? Why
What part or parts of the report were the least interesting or useful to you? Why

What changes would you suggest be made to this report to improve it in the future?

What areas would you like to see measured or added to this report that were not included?