

FY2023 PROPOSED BUDGET - WPC FUND

#### WATER POLLUTION CONTROL FUND BUDGET FY2023 PROPOSED BUDGET SUMMARY

_	2020-2021 ACTUAL	2021-2022 ADOPTED	2021-2022 PROJECTED	2022-2023 PROPOSED
EXPENDITURES				
Salaries	\$ 958,929	\$ 1,008,230	\$ 894,360	\$ 948,044
Fringe Benefits	467,102	556,497	503,213	510,793
Purchased Services	6,966,454	7,354,017	7,162,661	7,523,844
Utilities	785,675	830,000	808,588	830,000
Internal Services	512,599	855,000	833,304	856,000
Supplies & Materials	98,067	161,200	148,886	161,200
Repair & Maintenance	173,135	225,000	151,664	225,000
Interest Expense	1,665,904	1,605,639	1,275,138	1,734,091
Other	-	-	-	-
Depreciation	5,103,410	4,149,934	5,110,000	5,110,000
Operating Expenditures	16,731,275	16,745,517	16,887,814	17,898,972
OTHER CASH OUTLAYS				
Capital Outlay From Unrestricted Revenues	-	7,990,000	-	4,520,000
Capital Outlay From CSO Fixed Fees	-	1,000,000	-	1,000,000
Capital Outlay From Revenue Bonds	-	-	-	12,000,000
Principal Debt Repayment	-	4,754,446		4,894,450
Other Cash Outlays		13,744,446		22,414,450
TOTAL EXPENDITURES & CASH OUTLAYS	\$ 16,731,275	\$ 30,489,963	<b>\$ 16,887,814</b>	\$ 40,313,422
LESS: NON-CASH ITEMS				
Depreciation	5,103,410	4,149,934	5,110,000	5,110,000
TOTAL CASH NEEDED	\$ 11,627,865	\$ 26,340,029	\$ 11,777,814	\$ 35,203,422

# City of Newport, Department of Utilities, Water Pollution Control

#### Consent Decree No. 08-265S Drives The Majority of WPC Programs

The Water Pollution Control Division is responsible for the management of the City's Sanitary Sewer System and Storm Drainage System. Construction of the wastewater collection system dates back to the late 1800s and early 1900s. The system functioned as a completely combined sewer system until the 1970s when the City undertook an extensive sewer separation program to reduce Combined Sewer Overflow (CSO) discharging to Newport Harbor.

#### The Sanitary Sewer System contains:

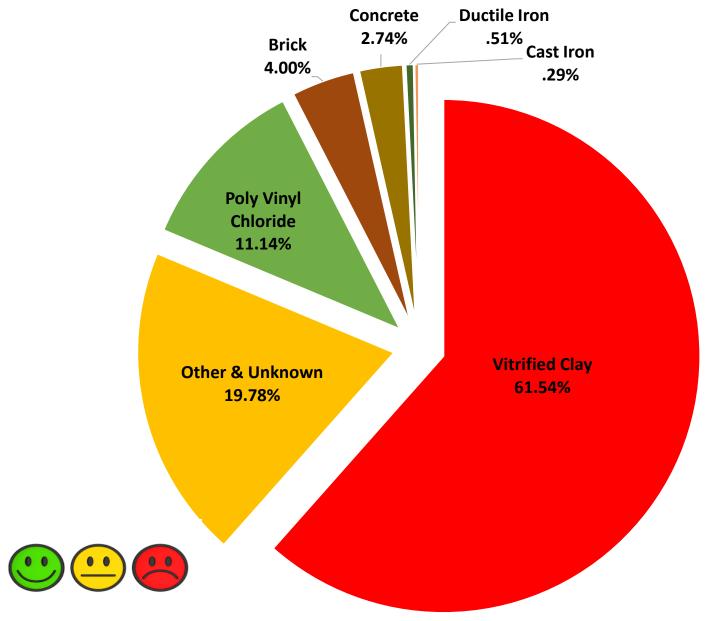
- Newport Water Pollution Control Facility (i.e. Wastewater Treatment Plant)
- Washington Street CSO Treatment Facility
- Wellington Avenue CSO Treatment Facility
- 16 Sewage Pump Stations
- 97 miles Sanitary Sewer Mains Sizes Range From 4-inches to 84-inches
- Over 1,800 Sanitary Sewer Manholes

#### The Storm Drainage System contains:


- 50 miles of Storm Drain Sizes Range From 8-inches to 72-inches
- Over 1,200 Storm Drain Manholes
- Over 2,500 Catch Basins
- Easton's Beach UV Stormwater Treatment System

# Eastons North Pond Rose Newport Harbor

# Gravity Sanitary Sewer Condition & Material




# **Gravity Sanitary Sewer Condition - CCTV**


















# What We Are Doing

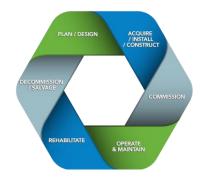
#### **Asset Management**

- Strategic, Collaborative, and Integrated
- Data-Driven Accurate and Current Data
- Delivering Established Levels of Service
- Minimizing Lifecycle Costs and Risk



#### **Cured-in-Place Pipe (CIPP) Technology**

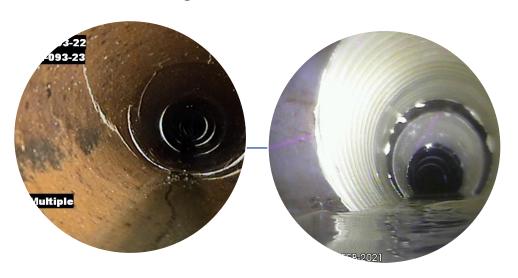
- Rehabilitation Alternative To Open Cut Replacement
  - 40%-60% Savings
- Quick and Cost-Effective
- No Excavation Work
- Restores or Improves Structural Integrity
- Highly Durable and Damage Resistant
- Extend Life Up to 100 Years



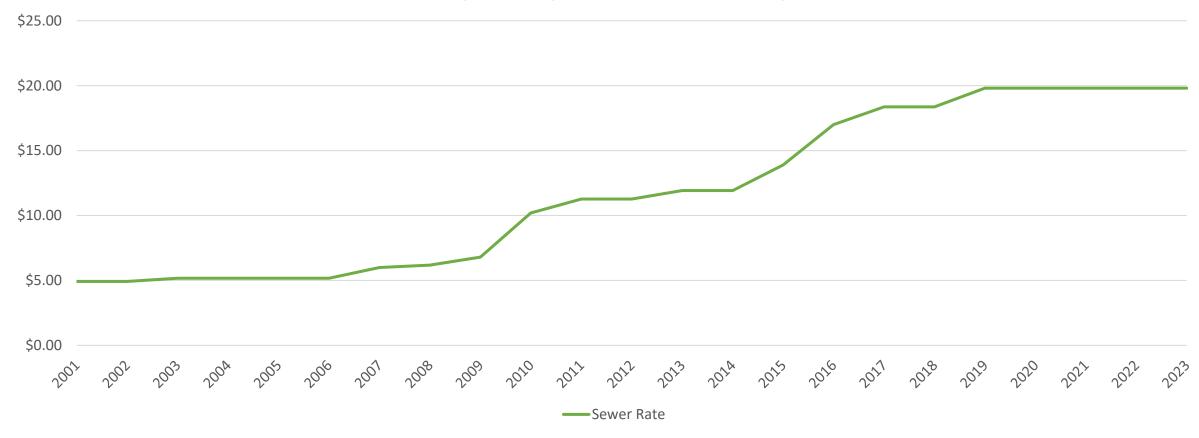
The Asset Lifecycle

#### **Modular Manhole Invert Channel Systems**

- Rehabilitation
  - Fast and Easy No Excavation
  - < \$5,000 vs. \$15,000 Replacement
  - Minimize Service Disruption
- Reduce maintenance, simplify cleaning
- End leakage, infiltration, corrosion



#### City of Newport Sewer Rate History



#### **Newport Sewer Rates**

- Sewer Use Charge
  - \$19.80 per 1000 gallons
  - No Change Since FY 2019
- CSO Fixed Fee No Increase
- IPP Fees No Increase

#### **Assumptions**

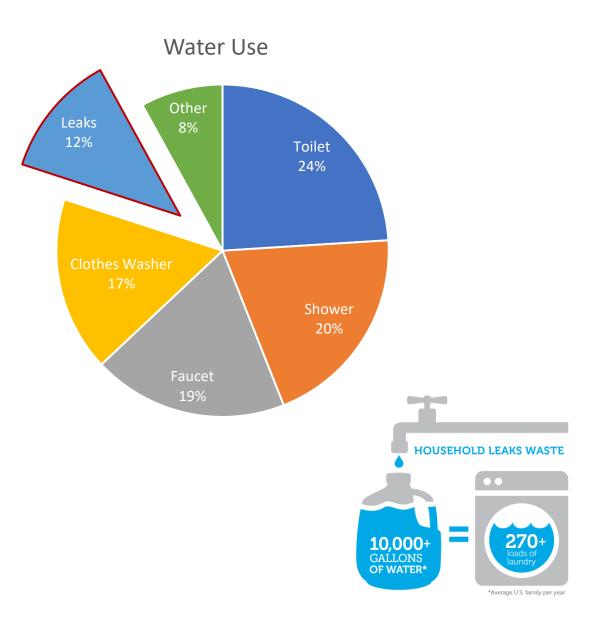
- Projected Sewer Use 600,000,000 gallons
- Middletown: New Flow Proportional Contract
- Level Funding for Operations & Maintenance

# Residential Customer 4,100 Gallons Per Month Efficient Water Customer - 45 GPD

Customer Base Charge		= \$6.01
Water Charges	4.1000 x \$10.91 per 1,000 G	= \$44.73
WQP Charge	41.000 x \$.0292 per 100 G	= \$1.20
<b>Monthly Water Bill</b>		= \$51.94
Sewer Charge	4.1000 x \$19.80 per 1,000 G	= \$81.18
CSO Fixed Fee Charge		= \$16.00
<b>Monthly Sewer Bill</b>		= \$97.18
<b>Monthly Bill Total</b>		= \$149.12
	Yearly Water Bill = \$623.28	
	Yearly Sewer Bill = \$1,166.16	
	Yearly Total = \$1,789.44	

#### Residential Customer 7,700 Gallons Per Month Average Water Customer - 85 GPD

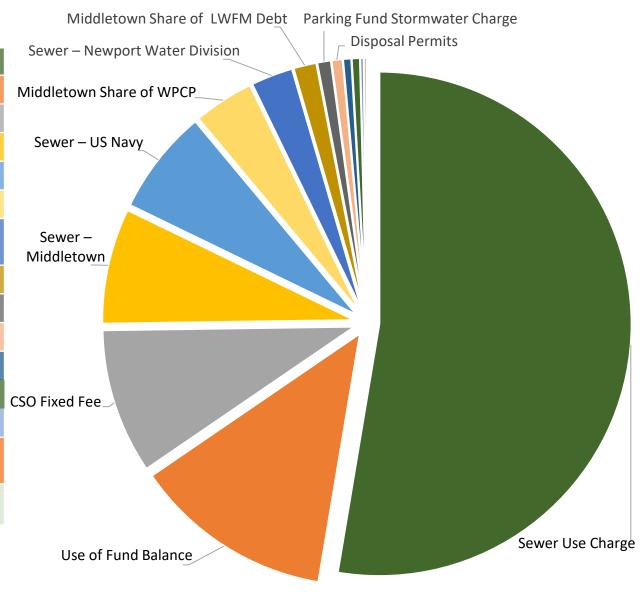
Customer Base Charge		= \$6.01
Water Charges	7.7000 x \$10.91 per 1,000 G	= \$84.01
WQP Charge	77.000 x \$.0292 per 100 G	= \$2.25
<b>Monthly Water Bill</b>		= \$92.27
Sewer Charge	7.7000 x \$19.80 per 1,000 G	= \$152.46
CSO Fixed Fee Charge		= \$16.00
<b>Monthly Sewer Bill</b>		= \$168.46
<b>Monthly Bill Total</b>		= \$270.73
	Yearly Water Bill = \$1,107.24	
	Yearly Sewer Bill = \$2,021.52	
	Yearly Total = \$3,128.76	



# FUNDING SOURCES BY CATEGORY

Where The Money Comes From

Sewer Use Charge	\$12,078,000	52.05%
Use of Fund Balance	\$3,201,097	13.79%
CSO Fixed Fee	\$2,136,000	9.20%
Sewer Treatment Middletown	\$1,700,000	7.33%
Sewer Treatment United States Navy	\$1,550,000	6.68%
Middletown Share of WPCP	\$888,907	3.83%
Sewer Treatment, City of Newport Water Division	\$617,760	2.66%
Middletown Share of LWFM Debt	\$338,027	1.46%
Parking Fund Stormwater Charge	\$200,000	0.86%
Disposal Permits	\$162,000	0.70%
ICI Reimbursements	\$120,111	0.52%
Pretreatment Fees	\$120,000	0.52%
Maritime Fund Stormwater Charge	\$50,000	0.22%
Sewer – Penalty, Interest Income & Assessments	\$41,620	0.18%
Total	\$23,203,522	
Bond Proceeds	\$12,000,000	
Total with Bond Proceeds	\$35,203,522	

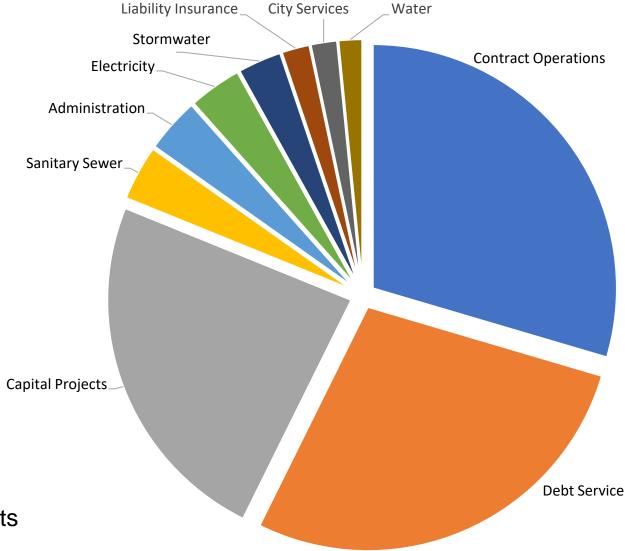


## FUNDING USES BY CATEGORY

Where The Money Goes

Contract Operations	\$6,783,187	29.23%
Debt Service	\$6,638,541	28.61%
Capital Projects	\$5,520,000	23.80%
Sanitary Sewer	\$822,122	3.54%
Administration	\$766,228	3.30%
Electricity	\$805,000	3.47%
Stormwater	\$633,387	2.73%
Liability Insurance	\$474,957	2.05%
City Services	\$400,000	1.72%
Water	\$360,000	1.55%
Total	\$23,203,422	
Long Wharf Pump Station Bonds	\$12,000,000	

Total



Revenue Shortfall = Deferred Capital Improvements

\$35,203,422

# Level of Service

### **Current Funding Basic Level of Service**

- Protection of Public Health and Safety
  - No Sanitary Sewage Overflows (SSO)
  - No Permit Violations
  - No CSO's up to 10-year 6-hour design storm events
- Regulatory Compliance
  - Regulatory Complexity
  - Rhode Island Pollutant Discharge Elimination System (RIPDES) Permit No. RI0100293
  - Consent Decree No. 08-265S
  - RIPDES Stormwater Municipal Separate Storm Sewer Systems (MS4s)
- Aging Infrastructure Hinders Service and Quality

#### Increase in Level of Service

- Ratepayer Expectations
- Affordability
- Acceptability
- Sustainability
- Climate Change
- Resiliency