## Presentation to Newport City Council

### FINAL DESIGN UV DISINFECTION SYSTEM

**August 25, 2009** 



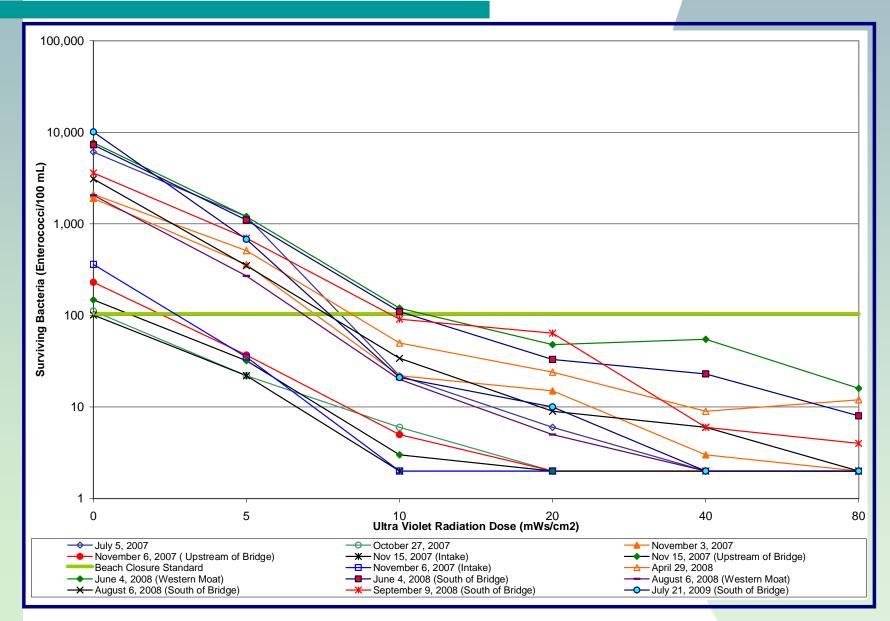
### Presentation Outline

- Project Status
- Final Design UV Disinfection
- Capital Costs
- Operation & Maintenance Costs
- Funding
- Implementation Schedule

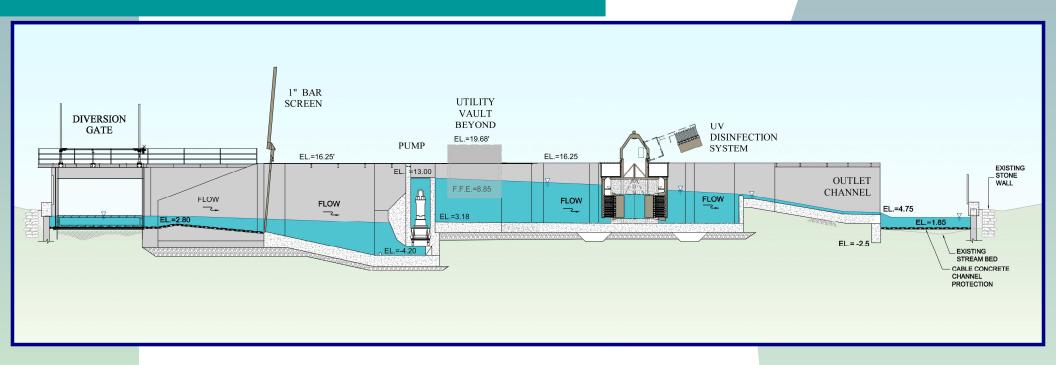
# Project Status

- April 2007 Dam and Moat Study Completed
- Oct. 2007 Pilot Study of UV System Completed
- Oct. 2008 Preliminary Design of UV System Completed
- April 2009 Started Final Design of UV System
- Fall 2009 Complete Permitting and Bid Construction
- Summer 2010 Complete Construction

# Moat Sampling Results

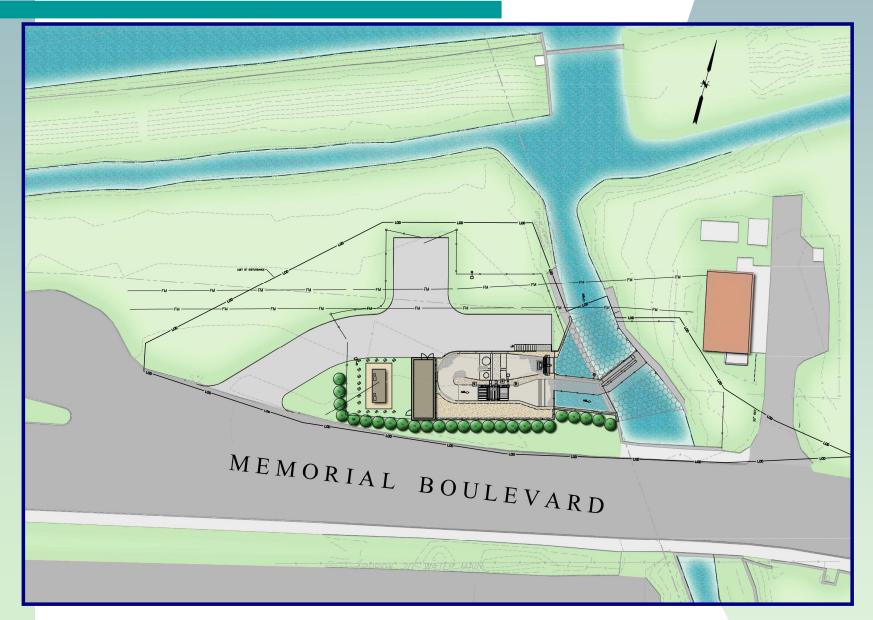


### **Process Flow Section**

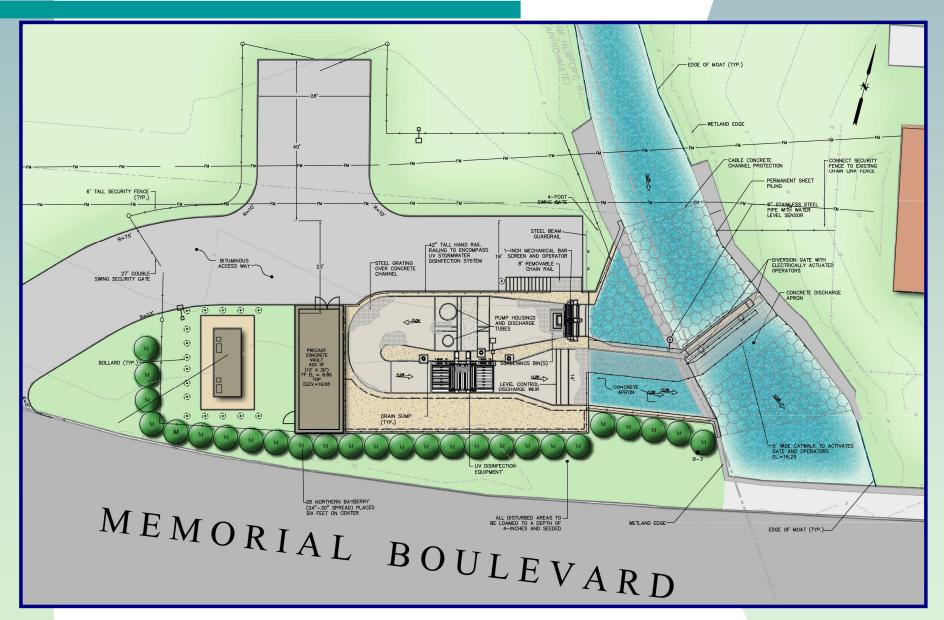


- Moat Diversion Gate
- 1" Bar Screen
- Pump Station
- UV Channel & System
- Instrumentation and Controls
- Discharge by Gravity back to Moat

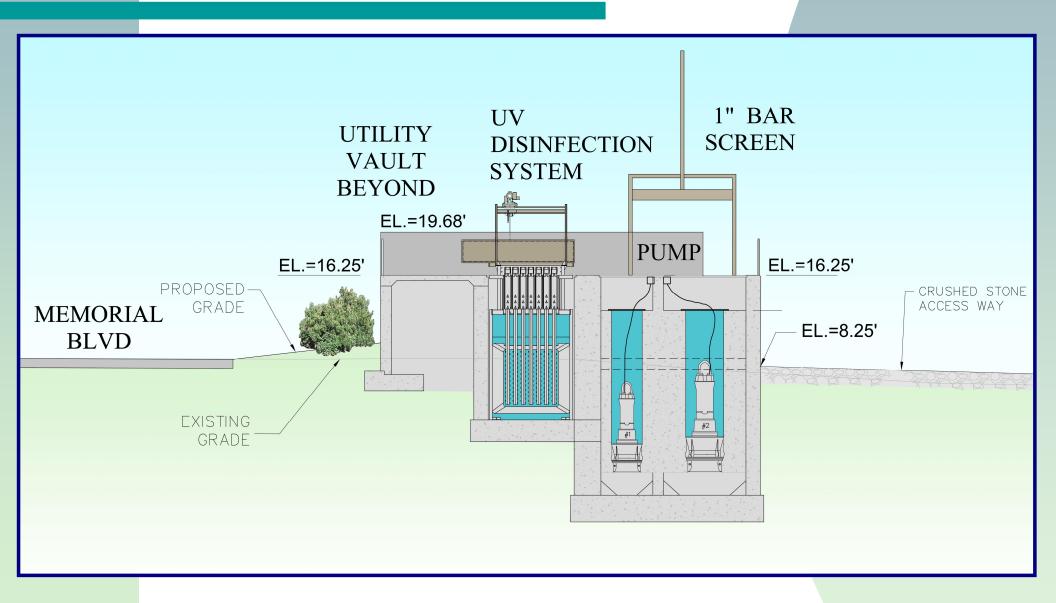
## Site Plan - Overall



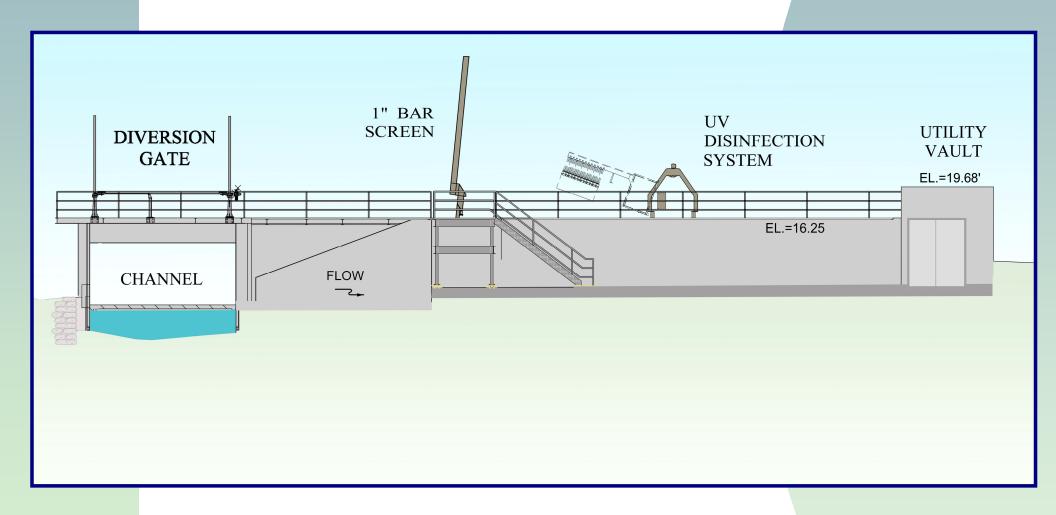
### Site Plan



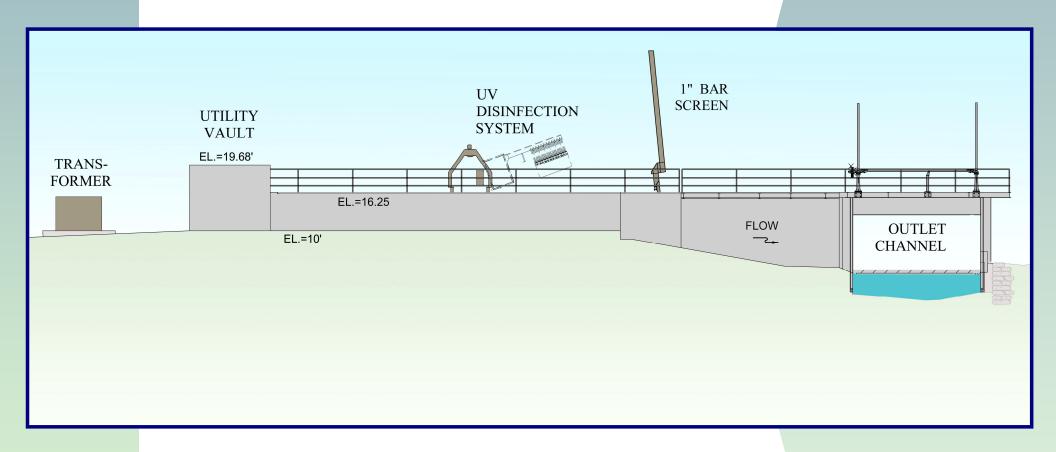
### Cross Section - East



### North Elevation



## South Elevation



## Proposed View from Boulevard

**EXISTING** 



**PROPOSED** 



## Proposed View from Pavilion




**EXISTING** 



### Concrete Wall/Vault Textures

#### Texture #T330 Pea Gravel <sup>3</sup>/<sub>4</sub>"





#### Pattern #12016 New Brick (Keyed)

Elastomeric/Urethane Formliner



#### Specifications:

Maximum relief	3/ <sub>16</sub> "
Average relief	<sup>3</sup> / <sub>16</sub> "
Liner thickness	1 <sup>3</sup> / <sub>8</sub> "
Includes internal plywood backing	- /8
Brick size	2 <sup>1</sup> / <sub>4</sub> " - 7 <sup>5</sup> / <sub>8</sub> "



#### Pattern #1203 New England Drystack

Elastomeric/Urethane Formliner



#### Specifications:

Maximum relief	2"	
Average relief	1 1/4"	
Liner thickness	2 <sup>3</sup> / <sub>4</sub> "	
Includes internal plywood backing	- /4	
Stone size	3" - 24"	

Stone sizes approximate



PEA GRAVEL BRICK STONE

### Suggested Stone Texture & Planting



14

## Opinion of Construction Costs

Item	Cost
Controls & Instrumentation	\$201,000
Electrical	\$395,000
Process Equipment	\$2,437,000
Site - Civil	\$420,000
Structural	\$993,000
Misc Construction, Engineering, Support	\$735,000
Contingency @ 4%	\$208,000
Total Project	\$5,389,000

# Opinion of O&M Costs

ITEM	24-hr Event	r Event PLUS 24-hr se Flow (16.5 cfs)
Power	\$ 62,000	\$ 114,000
Lamp Replacement	\$ 27,000	\$ 55,000
Ballast Replacement	\$ 16,000	\$ 16,000
Labor	\$ 32,000	\$ 59,000
TOTAL	\$ 137,000	\$ 244,000

# Funding

Capital Costs with 4% Contingency

Earmark through USEPA

**RIDEM Grant** 

Narragansett Bay & Watershed Restoration Bond

\$5,389,000

- \$ 286,000

- \$2,500,000

### TOTAL NET CAPITAL

\$ 2,603,000

### Note:

Total does not include ARRA funding which may reduce capital costs by another 10 to 13%.

### Middletown/RIDOT Contributions

- Middletown/RIDOT contribute about 20% of the flow to Moat.
  - -20% of \$2,603,000 = \$520,600
- For comparison, Newport Ave. outfall contributes 3.1% of the flow to Moat
  - -3.1% of \$2,603,000 = \$80,700
  - Compared to \$1,250,000 for proposed constructed wetland for that outfall.

# Next Steps

- Complete Permitting (October 2009)
- Complete Design/Bid Documents (October 2009)
- Advertise Bid (October 2009)
- Award Bid, Start Construction (December 2009)
- Complete Construction (Summer 2010)